



Date: February 14, 2024

ANALYSIS OF DONATIONS RECEIVED BY NATIONAL POLITICAL PARTIES – FY 2022-23

(Known donations above Rs 20,000 only)

A Report by Association for Democratic Reforms (ADR)

Association for Democratic Reforms T-95, II floor, C.L. House, Gautam Nagar New Delhi – 110 049

Email: adr@adrindia.org; Phone: 011-4165 4200





Table of Contents

•	bove Rs 20,000 by National Political Parties,	3
•	ions of ADR	
•	00 to National Parties from all over India (FY 2022-23)	
	received by National Parties between FY 2021-22 and FY 2022-23	
III. Mode of Contribution t	o National Parties, FY 2022-23	10
IV. Donors from Corporate	s/business sectors Vs. Individual donors	11
V. State-wise donations to N	lational Parties, FY 2022-23	13
VI. Incomplete disclosure of	of information in the donations report	14
VII. Top donors to National	Parties	15
VIII. Month-wise donations	received by National Political Parties	16
IX. Range of Contributions	received by National Parties	18
Contact Details		19
Disclaimer		19
Annexure-1		20
Annexure – 2		23
Annexure – 3		24
Annexure – 4		26





Analysis of Donations Received above Rs 20,000 by National Political Parties, FY 2022-23

This report, prepared by **Association for Democratic Reforms (ADR)**, focuses on donations above Rs 20,000, received by the National political parties during the financial year 2022-23, as per details submitted by the parties to the Election Commission of India (ECI). The National parties include Bharatiya Janata Party (**BJP**), Indian National Congress (**INC**), Bahujan Samaj Party (**BSP**), Aam Aadmi Party (**AAP**), Communist Party of India (Marxist) (**CPI(M)** and National People's Party (**NPEP**).

Executive Summary

The **executive summary** below lists the key observations drawn from the report:

1. Status of Submission of Contribution Reports of National Parties, FY 2022-23

- a) The due date for submission of contribution reports for the parties was 30 September 2023.
- b) Only **BSP** and **AAP** submitted their contribution reports on time while **CPI(M)**, **BJP**, **NPEP** and **INC** submitted after a delay of 29 days, 30 days, 58 days, and 58 days respectively.

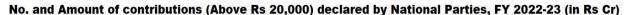
S. No.	Political Party	Financial Year- 2022-23: Due date for filling reports: 30 September, 2023						
3. NO.	Political Party	Party Code	Date of Submission	No of days by which delayed				
1	Bahujan Samaj Party	BSP	27 June 2023	-				
2	Aam Aadmi Party	AAP	30 September 2023	-				
3	Communist Party of India (Marxist)	CPI(M)	30 October 2023	29 Days				
4	Bharatiya Janata Party	ВЈР	31 October 2023	30 Days				
5	National People's Party	NPEP	28 November 2023	58 Days				
6	Indian National Congress	INC	28 November 2023	58 Days				

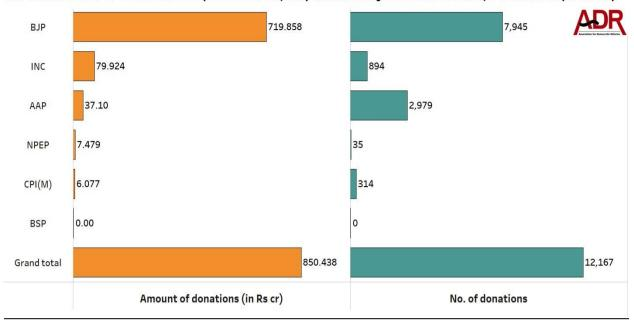
2. Donations above Rs 20,000 to National Parties from all over India, FY 2022-23

- a) The **total donations** (above Rs 20,000) declared by the National parties for FY 2022-23 was **Rs 850.438 cr** from **12,167 donations**.
- b) A total of **Rs 719.858** cr from 7,945 donations was declared by **BJP** followed by **Rs 79.924** cr from 894 donations declared by **INC**. The **donations** declared by **BJP** are **more than five times the aggregate declared by INC, AAP, NPEP and CPI(M)** for the same period.
- c) **BSP** declared that the party **did not receive any donations above Rs 20,000** during FY 2022-23, as it has been **declaring for the past 17 years.**



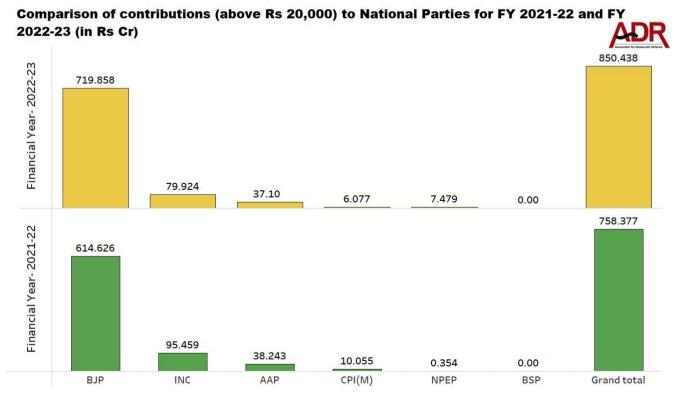






3. Comparison of donations received by National parties during FY 2021-22 and FY 2022-23

- a) The **total donations** of the National parties during FY 2022-23 **increased by Rs 91.701 cr, an increase of 12.09%** from the previous financial year 2021-22.
- b) Donations to BJP increased from Rs 614.626 cr during FY 2021-22 to Rs 719.858 cr during FY 2022-23 (17.12% increase). While the party's donations decreased by 41.49% during FY 2020-21 in comparison to FY 2019-20.
- c) INC's donations decreased from Rs 95.459 cr during FY 2021-22 to Rs 79.924 cr during FY 2022-23 (-16.27% decrease). While INC's donations increased by 28.09% between FY 2020-21 and FY 2021-22.
- d) In comparison to the previous financial year, **decrease** in donations declared by **CPI(M)** was 39.56% (Rs 3.978 cr), and by **AAP** was 2.99% (Rs 1.143 cr).



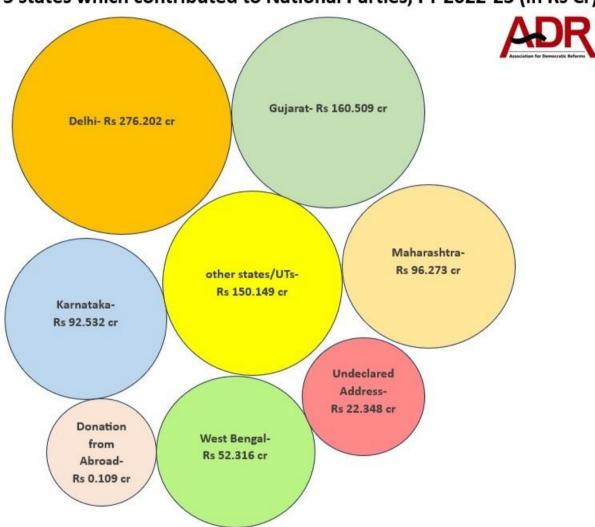




4. State-wise donations to National Parties, FY 2022-23

- a) **Segregation of donations according to state** was made by **ADR** based on the **addresses** provided by the parties in their donations report to the ECI.
- b) A total of **Rs 276.202 cr** was donated to the National Parties from **Delhi**, followed by **Rs 160.509 cr** from **Gujarat** and **Rs 96.273 cr** from **Maharashtra**.
- c) A total of **Rs 22.348** cr (2.63% of total donations received by the National parties, FY 2022-23) could not be attributed to any State/ Union Territory due to **incomplete/undeclared information** provided by the parties.

Top 5 states which contributed to National Parties, FY 2022-23 (in Rs Cr)

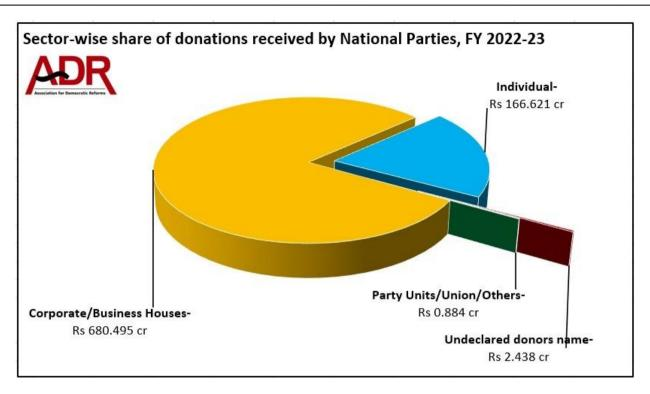


5. Donors from corporates/business sectors Vs. individual donors

- a) 3318 donations to the National parties were made by corporate/business sectors amounting to Rs 680.495 cr (80.017% of total donations) while 8567 individual donors donated Rs 166.621 cr (19.592% of total donations) to the parties during FY 2022-23.
- b) 3067 donations from corporate/business sectors were made to BJP (Rs 610.491 cr) while 4612 individual donors donated Rs 106.724 cr to the party during FY 2022-23.
- c) INC received a total of Rs 55.625 cr via 70 donations from corporate/business sectors and Rs 24.249 cr via 823 individual donors during FY 2022-23.
- d) **BJP** (Rs 610.491 cr) received **more than eight times** the total amount (Rs 70.004 cr) of **corporate donations** declared by all other National parties for the FY 2022-23.

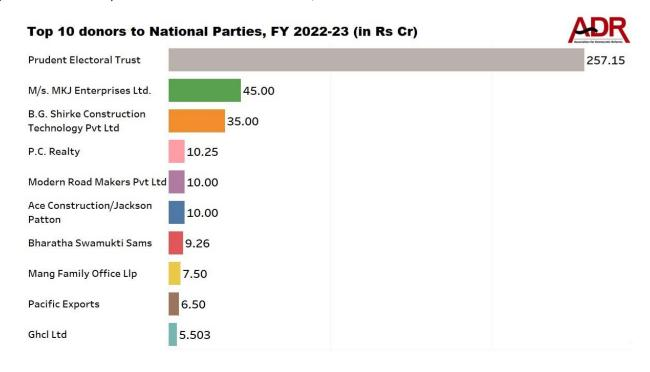






6. Top donors to National Parties, FY 2022-23

- a) **Prudent Electoral Trust** donated a total of **Rs 257.15 cr** to **BJP** and **AAP** together and is the top donor to parties that received the maximum donations. The Trust donated **Rs 256.25 cr** to **BJP** (35.60% of total funds received by the party) and **Rs 90.00 lakhs to AAP** (2.43% of total funds received by the party).
- b) M/s. MKJ Enterprises Ltd donated Rs 45.00 cr from 7 donations to INC and B.G. Shirke Construction Technology Pvt Ltd donated Rs 35.00 cr from 3 donations to BJP.
- c) P.C. Realty donated Rs 10.25 cr from 9 donations, Ace Construction/Jackson Patton donated Rs 10.00 cr from 2 donations, Modern Road Makers Pvt Ltd donated Rs 10.00 cr from 1 donation and Mang Family Office Llp donated Rs 7.50 cr from 2 donations to BJP in the FY 2022-23.
- d) For details of top 10 donations to National Parties, refer Annexure -1.







Observations and Recommendations of ADR

Observations

- 1. **CPI(M), BJP, NPEP** and **INC** submitted their contribution reports after a delay of 29 days, 30 days, 58 days and 58 days, respectively.
- 2. It is to be noticed that **CPI(M)** has declared **Rs 6.027 cr** but the actual calculated amount is **Rs 6.077 cr** in its donation statement for FY 2022-23.
- 3. 4 National parties, BJP, INC, NPEP and CPI(M) had not declared PAN details of 1128 donations through which the parties collected a total of Rs 20.58 cr (2.42% of the total donations declared by National parties).
- 4. 5 National Parties (BJP- Rs 1.098 cr, INC-Rs 92 lakhs, NPEP- Rs 35 lakhs, CPI(M)- Rs 7.89 lakhs and AAP- Rs 1.00 lakh) have declared Rs 2.457 cr from 93 donations having missing/incorrect PAN details.
- 5. **INC** declared 376 donations of Rs 58.122 cr, **BJP** collected 2761 donations worth **Rs 36.491 cr**, **AAP** collected 912 donations of Rs 22.188 cr, **CPI(M)** collected 158 donations of Rs 3.05 cr and **NPEP** collected 4 donations of Rs **87 lakhs** having **incomplete cheque/DD details** where cheque number, bank details on which it was drawn and the date on which the cheque was received/ encashed is not provided. Thus, without the complete cheque/DD details, it would be a time-consuming process to link the donors against their donations and hence, trace the money trail.
- 6. As done for the last 17 years, BSP has remarkably declared again that the party did not receive any donations above Rs 20,000.

Recommendations

- 1. The Supreme Court gave a judgment on September 13, 2013 declaring that no part of a candidate's affidavit should be left blank. Similarly, no part of the Form 24A submitted by political parties providing details of donations above Rs 20,000 should be blank.
- 2. All donors who have donated a **minimum of Rs 20,000** as a single or multiple donations should **provide their PAN details**.
- 3. Full details of all **donors should be made available for public scrutiny under the RTI**. Some countries where this is done include Bhutan, Nepal, Germany, France, Italy, Brazil, Bulgaria, the US and Japan. In none of these countries is it possible for nearly 50% of the source of funds to be unknown, but at present it is so in India.
- 4. The National parties should, ideally, lead by example by filing complete and correct statements of donations to the ECI well in time for public scrutiny so as to encourage financial transparency.
- 5. It is suggested that the ECI publicize on its website details of the action taken (if any) against political parties that fail to provide required details (such as name, address, PAN and mode of payment) of individuals, companies or entities making donations in cash.
- 6. **Incomplete contributions reports** having missing or incorrect PAN/mode of payment details must **be returned to the parties** by the ECI, to deter them from providing incomplete information.
- 7. The National and Regional political parties must provide all information on their finances under the Right to Information Act. This will go a long way in strengthening political parties, elections and democracy.
- 8. **Annual scrutiny** of donations reports of **National, Regional** and **unrecognized parties** should be initiated by a dedicated department of the **CBDT**, to **discourage donations** from **shell companies or illegal entities.**





Detailed Report

Political parties rely heavily on donations for contesting elections and running their daily affairs. They receive huge sums of money in the form of donations/contributions from corporates or business houses, trusts and individuals. Section 29C of the Representation of People Act, 1951 mandates that political parties submit their contribution details in excess of Rs 20,000 received from any person or a company to the ECI annually, in order to enjoy 100% tax exemption.

This report, prepared by Association for Democratic Reforms (ADR), focuses on donations above Rs 20,000, received by the National political parties during the financial year 2022-23, as per details submitted by the parties to the Election Commission of India (ECI). The National parties include Bharatiya Janata Party (BJP), Indian National Congress (INC), Bahujan Samaj Party (BSP), Aam Aadmi Party (AAP), Communist Party of India (Marxist) (CPI(M) and National People's Party (NPEP).

I. Donations above Rs 20,000 to National Parties from all over India (FY 2022-23)

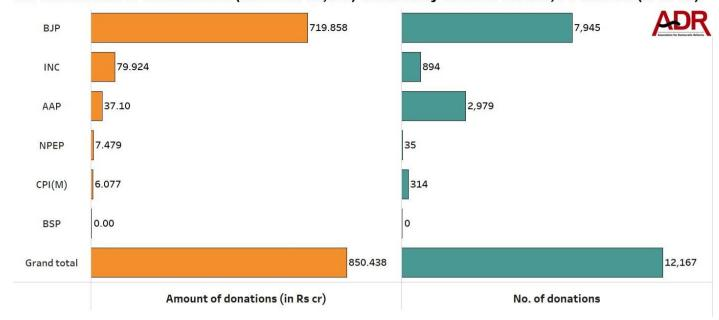
- a) The total amount of donations received above Rs 20,000 by National political parties during FY 2022-23 is calculated from the donations report submitted to the Election Commission annually.
- b) The total amount of donations above Rs 20,000 declared by the National Parties was **Rs 850.438 cr**, from **12,167 donations**, which amounts to an average of **Rs 6.98 lakhs per donation**.
- c) With regard to the total number of donations, BJP leads with 7,945 donations from individuals and corporates while AAP declared a total of 2,979 donations followed by INC with 894 donations, CPI(M) with 314 donations and NPEP with 35 donations.
- d) A total of **Rs 719.858 cr** was declared by **BJP** during FY 2022-23 while **INC** declared receiving **Rs 79.924 cr** during the same period.
- e) The **donations** declared by **BJP** are **more than 5 times the aggregate** declared by the INC, AAP, CPI(M) and NPEP for the same period (Rs 719.858 cr declared by BJP against Rs 130.58 cr declared by the **remaining parties**).
- f) NPEP received an average of Rs 21.37 lakhs per donation; BJP- Rs 9.06 lakhs per donation, INC Rs 8.94 lakhs per donation, CPI(M) Rs 1.93 lakhs per donation and AAP Rs 1.24 lakhs per donation.
- g) **BSP** declared that the party **did not receive any donations above Rs 20,000** during FY 2022-23, as it has been declaring for the past 17 years.

Number and amount of donations declared by National Parties for FY 2022-23								
National Party	No. of donations*	Total donations	Average of donations					
BJP	7945	Rs 719.858 cr	Rs 9.06 lakhs					
INC	894	Rs 79.924 cr	Rs 8.94 lakhs					
AAP	2979	Rs 37.10 cr	Rs 1.24 lakhs					
NPEP	35	Rs 7.479 cr	Rs 21.37 lakhs					
CPI(M)	314	Rs 6.077 cr	Rs 1.93 lakhs					
BSP	0	Rs 0	Rs 0					
Grand total	12167 donations	Rs 850.438 cr	Rs 6.98 lakhs					





No. and Amount of contributions (Above Rs 20,000) declared by National Parties, FY 2022-23 (in Rs Cr)



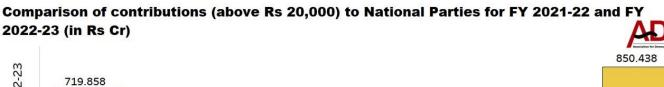
II. Comparison of donations received by National Parties between FY 2021-22 and FY 2022-23

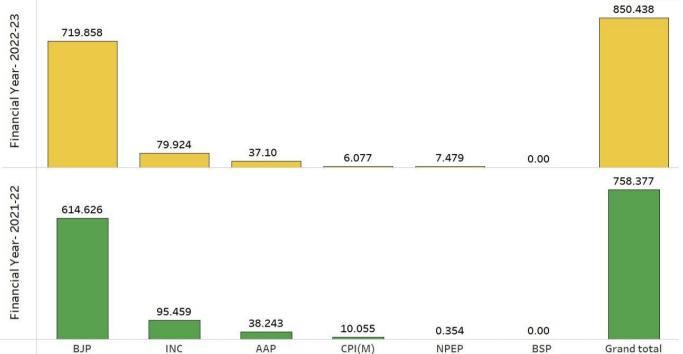
- a) The total donations of the National Parties during FY 2022-23 increased by Rs 91.701 cr, an increase of 12.09%, from the previous financial year, 2021-22.
- b) Donations to BJP increased from Rs 614.626 cr during FY 2021-22 to Rs 719.858 cr during FY 2022-23 (17.12% increase) while donations to INC decreased from Rs 95.459 cr during FY 2021-22 to Rs 79.924 cr during FY 2022-23 (16.27% decrease).
- c) **CPI(M)** declared the **highest decrease of 39.56%**, from **Rs 10.055 cr** in FY 2021-22 to **Rs 6.077 cr** in FY 2022-23 while **AAP** has declared a **decrease of 2.99%**, from **Rs 38.243 cr** in FY 2021-22 to **Rs 37.10 cr** in FY 2022-23.

	Number and amount of donations declared by National Parties for Financial Year 2021-2022 and 2022-2023									
	Fit	nancial Year- 2022	-23	Fina	Financial Year- 2021-22					
National Party	No. of donations*	Total donations	Average of donations	No. of donations*	Total donations (in Rs crores)	Average of donations	Contributions increased			
ВЈР	7945	719.858	Rs 9.06 lakhs	4957	614.626	Rs 12.39 lakhs	Rs 105.232 cr (17.12%)			
INC	894	79.924	Rs 8.94 lakhs	1255	95.459	Rs 7.60 lakhs	Rs -15.535 cr (-16.27%)			
AAP	2979	37.10	Rs 1.24 lakhs	2619	38.243	Rs 1.46 lakhs	Rs -1.143 cr (-2.99%)			
NPEP	35	7.479	Rs 21.37 lakhs	16	0.354	Rs 2.21 lakhs	Rs 7.125 cr (2012.71%)			
CPI(M)	314	6.077	Rs 1.93 lakhs	535	10.055	Rs 1.87 lakhs	Rs -3.978 cr (-39.56%)			
BSP	0	0	Rs 0	0	0	Rs 0	-			
Grand total	12167 donations	Rs 850.438 cr	Rs 6.98 lakhs	9382 donations	Rs 758.737 cr	Rs 8.08 lakhs	Rs 91.701 cr (12.09%)			









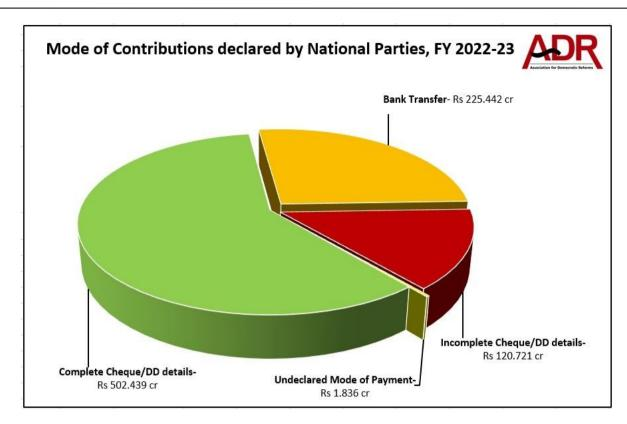
III. Mode of Contribution to National Parties, FY 2022-23

- a) National Parties declared receiving a total of **Rs 623.16 cr** by cheque/DD from **7914 donations** and formed **73.275%** of the total donations received.
- b) It is to be noted that **4211 donations** of a total of **Rs 120.721 cr** or **14.195%** of all donations contained incomplete cheque/DD details while **146 donations**, amounting to **Rs 1.836 cr** contained **undeclared** information of the **mode of contribution** and formed **0.216%** of the total donations declared by the parties.
- c) **Rs 225.442 cr** comprising of **4107 donations** declared as received by the National Parties through **Bank Transfer** for FY 2022-23.

Mode of Payments declared by National Parties for FY- 2022-23									
Donations	By Che	eque/DD	Bank	Undeclared mode	By Cach	Grand Total			
Donations	Complete details	Incomplete details	Transfer	Officectared filode	By Cash				
Total number of donations	3703	4211	4107	146	0	12167 donations			
Total donations declared (Rs in crores)	502.439	120.721	225.442	1.836	0	Rs 850.438 cr			
Share of donations	59.08%	14.195%	26.509%	0.216%	0%	100%			







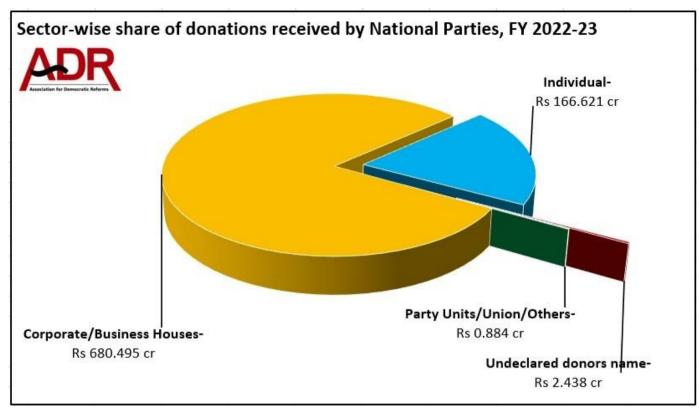
IV. Donors from Corporates/business sectors Vs. Individual donors

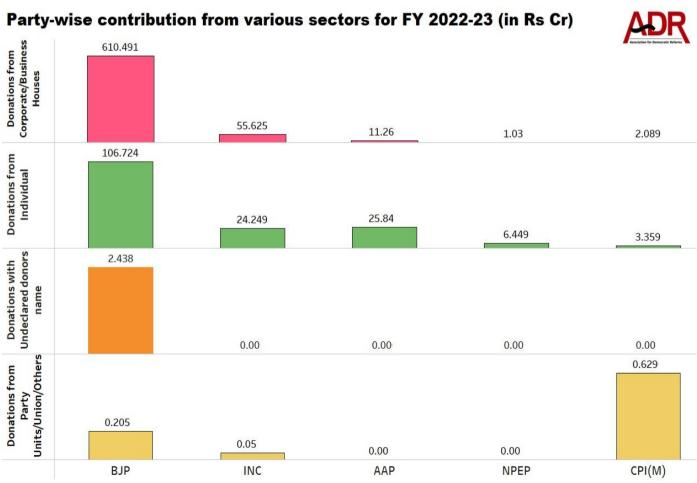
- a) Corporates/business sectors have been segregated from individual donations by ADR as this segregation is not a part of the form submitted by the political parties to the ECI.
- b) **3318 donations from corporate/business sectors** amounting to **Rs 680.495 cr** were made to the National parties while **8567 individual donors** donated **Rs 166.621 cr** to the parties during FY 2022-23.
- c) With the maximum number of donations during FY 2022-23, BJP has declared 3067 donations from corporate/business sectors amounting to Rs 610.491 cr while 4612 individual donors donated Rs 106.724 cr to the party.
- d) Donations from corporates formed 84.81% of total donations declared by BJP.
- e) **70** donations from **corporate/business sectors** amounting to **Rs 55.625 cr** were made to **INC** while **823** individual donors donated **Rs 24.249 cr** to the party.
- f) Donations from corporates formed 69.60% of total donations declared by INC.

	Sector-wise donations to National Political Parties for FY 2022-23									
	•	te/Business ouses	Indi	vidual	Party Units/Union/Others		Undeclared donors name		Total	Total
Party	No of Donation s	Total Contributions (in Rs cr)	No of Donations	Total Contributio ns (in Rs cr)	No of Donatio ns	Total Contributi ons (in Rs cr)	No of Donations	Total Contributi ons (in Rs cr)	No of Donatio ns	Total Contributions (in Rs cr)
ВЈР	3067	610.491	4612	106.724	18	0.205	248	2.438	7945	Rs 719.858 cr
INC	70	55.625	823	24.249	1	0.05	0	0	894	Rs 79.924 cr
AAP	69	11.26	2910	25.84	0	0	0	0	2979	Rs 37.10 cr
NPEP	8	1.03	27	6.449	0	0	0	0	35	Rs 7.479 cr
CPI(M)	104	2.089	195	3.359	15	0.629	0	0	314	Rs 6.077 cr
BSP	0	0	0	0	0	0	0	0	0	Rs 0 cr
Grand total	3318 donations	Rs 680.495 cr	8567 donations	Rs 166.621 cr	34 donatio ns	Rs 0.884 cr	248 donations	Rs 2.438 cr	12167 donatio ns	Rs 850.438 cr









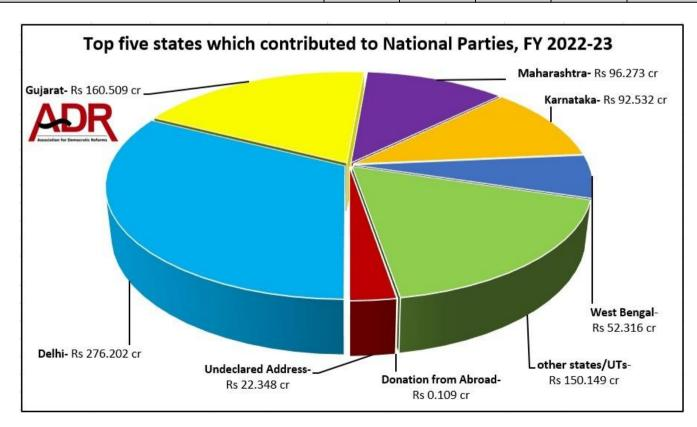




V. State-wise donations to National Parties, FY 2022-23

- a) Segregation of donations according to State was made by ADR based on the address provided by the parties in their donations report to the ECI.
- b) Donations declared by the National parties contained details of **donations received from 33 States/Union**Territories/ common capitals. Please refer to Annexure 2 for more details.
- c) A total of **Rs 276.202 cr** was donated to the National parties from **Delhi**, followed by **Rs 160.509 cr** from **Gujarat** and **Rs 96.273 cr** from **Maharashtra**.
- d) A total of **Rs 22.348 cr**, (2.63% of total donations received by the National parties, FY 2022-23), could not be attributed to any State/ Union Territory due to **Undeclared address** provided by the parties.
- e) Of the donations from **corporate houses**, **Rs 14.3547 cr** could **not be segregated** into donations from various states.
- f) Corporate/ Business houses from Delhi donated Rs 263.062 cr while those from Gujarat gave Rs 134.64 cr.
- g) For sector-wise details across states, see Annexure 3.

Sector-wise contribution to National Parties by states, FY 2022-23 (in Rs Cr)								
States	Corporate/ Business Houses	Individual	Party Units/Unio n/Others	Undeclared Donor Name	Grand Total			
Delhi (32.48% of total donations to the Parties)	263.062	13.122	0.018	0	Rs 276.202 cr			
Gujarat (18.87% of total donations to the Parties)	134.64	25.645	0.028	0.196	Rs 160.509 cr			
Maharashtra (11.32% of total donations to the Parties)	77.539	18.606	0	0.1285	Rs 96.273 cr			
Karnataka (10.88% of total donations to the Parties)	71.296	20.655	0.568	0.0125	Rs 92.532 cr			
West Bengal (6.15% of total donations to the Parties)	45.615	6.688	0.0132	0	Rs 52.316 cr			
Other States/UTs (17.66% of total donations to the Parties)	73.9873	73.9651	0.2511	1.945	Rs 150.149 cr			
Donation from Abroad (0.01% of total donations to the Parties)	0	0.109	0	0	Rs 0.109 cr			
Undeclared Address (2.63% of total donations to the Parties)	14.3547	7.8319	0.005	0.1566	Rs 22.348 cr			
Grand Total	Rs 680.494 cr	Rs 166.622 cr	Rs 0.883 cr	Rs 2.439 cr	Rs 850.438 cr			



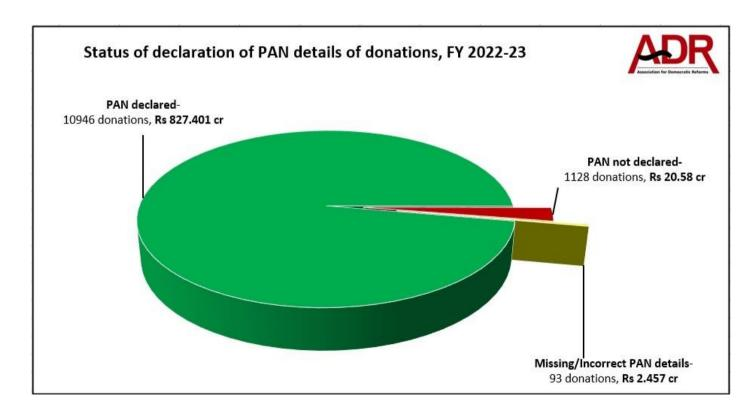




VI. Incomplete disclosure of information in the donations report

- a) Of the 6 National parties, 4 parties namely BJP, INC, NPEP and CPI(M) had **not declared PAN details** of **1128 donations** through which the parties collected a total of **Rs 20.58 cr**.
- b) BJP collected Rs 20.078 cr from 1102 donations but failed to provide PAN details of donors. CPI(M) collected Rs 17.21 lakhs from 14 donations, NPEP collected Rs 30.50 lakhs from 9 donations and INC collected Rs 2.50 lakhs from 3 donations without PAN.
- c) 5 National parties (BJP, INC, AAP, NPEP and CPI(M) have declared **93 donations** of **Rs 2.457 cr** having **missing/incorrect PAN** details for FY 2022-23.
- d) BJP declared Rs 1.098 cr from 69 donations with missing/incorrect PAN details of donors. INC collected Rs 92 lakhs from 12 donations without complete PAN, 1 donation of NPEP (Rs 35 lakhs), 10 donations of CPI(M) (Rs 7.89 lakhs) and 1 donation of AAP (Rs 1 lakh) do not have complete PAN details.

	Do							
	PAN not declared		Missing/Incorre	Missing/Incorrect PAN details		clared	Total No.	
Party	No. of donations declared without PAN	Contributions (Rs in crores)	No. of donations declared without PAN	Contributions (in Rs cr)	No. of donations	Contributions (in Rs crores)	of donations	Total contribution
ВЈР	1102	20.078	69	1.098	6774	698.68	7945	Rs 719.858 cr
INC	3	0.025	12	0.92	879	78.979	894	Rs 79.924 cr
AAP	0	0	1	0.01	2978	37.09	2979	Rs 37.10 cr
NPEP	9	0.305	1	0.35	25	6.824	35	Rs 7.479 cr
CPI(M)	14	0.1721	10	0.0789	290	5.826	314	Rs 6.077 cr
BSP	0	0	0	0	0	0	0	Rs 0 cr
Total	1128 donations	Rs 20.58 cr	93 donations	Rs 2.457 cr	10946 donations	Rs 827.401 cr	12167 donations	Rs 850.438 cr



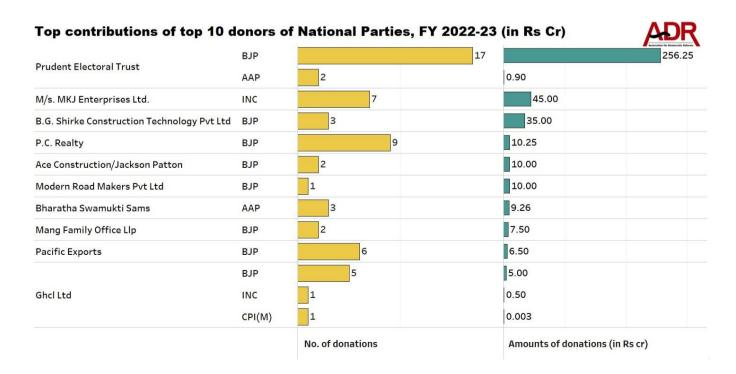




VII. Top donors to National Parties

- a) Of the total donations of **Rs 850.438 cr**, the **top 2 donors of every National party** combined donated a sum of **Rs 357.923 cr** which forms **42.09%** of the parties' overall donations above Rs 20,000 during FY 2022-23.
- b) Prudent Electoral Trust donated a total of Rs 256.25 cr to BJP.
- c) INC received Rs 45.00 cr donations from M/s. MKJ Enterprises Ltd and donation worth Rs 5.50 cr from Nuvoco Vistas Corporation Limited.
- d) AAP received Rs 9.26 cr or 24.96% of its total donations from Bharatha Swamukti Sams.
- e) NPEP received Rs 4.00 cr from Rimifull Shylla and CPI(M) has received Rs 56.80 lakhs donations from Citu Karnataka State Committee.
- f) For top 10 donors to National parties, refer Annexure -4.

	Total donations	Top 2 donor	s: For FY 2022-23			
National Party	received above Rs 20,000	Donor	No. of donations	Contribution (in Rs cr)	Share of contribution	
		Prudent Electoral Trust	17	256.25	35.60%	
ВЈР	Rs 719.858 cr	B.G. Shirke Construction Technology Pvt Ltd	3	35.00	4.86%	
		M/s. MKJ Enterprises Ltd.	7	45.00	56.30%	
INC	Rs 79.924 cr	Nuvoco Vistas Corporation Limited	2	5.50	6.88%	
AAP	Rs 37.10 cr	Bharatha Swamukti Sams	3	9.26	24.96%	
AAP	KS 37.10 CI	Michael D Souza	13	1.295	3.49%	
NDED	Do 7 470 ou	Rimifull Shylla	1	4.00	53.48%	
NPEP	Rs 7.479 cr	Ian Samuel	1	0.75	10.03%	
CPI(M)	Rs 6.077 cr	Citu Karnataka State Committee	5	0.568	9.35%	
. ,		Kitex Ltd	1	0.30	4.94%	
Grand Total	Rs 850.438 cr	-	53 donations	Rs 357.923 cr	42.09%	







VIII. Month-wise donations received by National Political Parties

- a) BJP collected maximum donations in January 2023, a total of Rs 16.424 cr from 141 donations and party has declared Rs 13.239 cr from 236 donations in March 2023.
- b) BJP has not declared the dates of payments for 5183 donations (Rs 618.63 cr) while INC has not declared the dates of payments of all 894 donations of Rs 79.924 cr.
- c) **AAP** (2,979 donations of Rs 37.10 cr), **NPEP** (35 donations of Rs 7.479 cr) and **CPI(M)** (314 donations of Rs 6.077 cr) have not declared the dates of payments of all the donations.





				Month-	wise donations	received by Nati	onal Parties: FY	2022-23				
	BJP INC AAP NPEP			PEP	P CPI(M)			Total				
Month wise donations	No. of donations	Amount (in Rs cr)	No. of donations	Amount (in Rs cr)	No. of donations	Amounts (in Rs cr)	No. of donations	Amounts (in Rs cr)	No. of donations	Amounts (in Rs cr)	Total No. of contributions	Amount (in Rs cr)
Apr-22	240	6.651									240	Rs 6.651 cr
May-22	211	10.002									211	Rs 10.002 cr
Jun-22	522	11.285									522	Rs 11.285 cr
Jul-22	405	5.376									405	Rs 5.376 cr
Aug-22	246	6.856									246	Rs 6.856 cr
Sep-22	215	7.649				:	*				215	Rs 7.649 cr
Oct-22	121	3.697					•				121	Rs 3.697 cr
Nov-22	150	11.285									150	Rs 11.285 cr
Dec-22	155	5.541									155	Rs 5.541 cr
Jan-23	141	16.424									141	Rs 16.424 cr
Feb-23	120	3.223									120	Rs 3.223 cr
Mar-23	236	13.239									236	Rs 13.239 cr
Date not available	5183	618.63	894	79.924	2979	37.10	35	7.479	314	6.077	9405	Rs 749.21 cr
Total	7945 donations	Rs 719.858 cr	894 donations	Rs 79.924 cr	2979 donations	Rs 37.10 cr	35 donations	Rs 7.479 cr	314 donations	Rs 6.077 cr	12167 donations	Rs 850.438 cr

^{*}Month-wise donation details of FY 2022-23 of other National Parties are NA

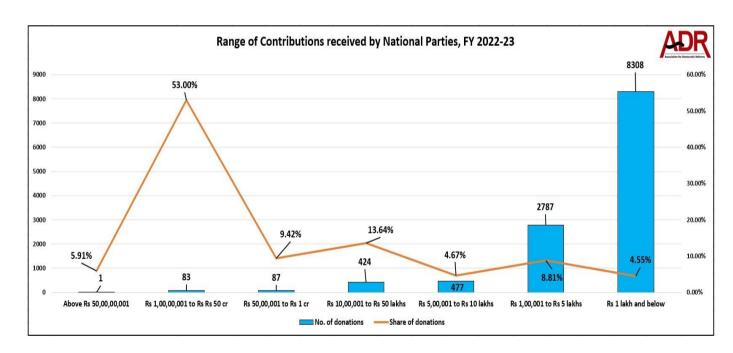




IX. Range of Contributions received by National Parties

- a) National Political Parties received a total of **12,167 donations** worth **Rs 850.438 cr.** ADR has segregated these donations into different ranges by amount.
- b) National Political Parties received **83 contributions** between **Rs 1 cr above to 50 cr** amounting to **Rs 450.76 cr** and formed 53.00% of the total share of contributions received.
- c) The largest contribution was one worth **Rs 50.25 cr**, which was **5.91%** of the total share.
- d) Maximum number of contributions (8308) received by National Parties were Rs 1 lakh and below, and amounted to Rs 38.678 cr with a total share of 4.55%.

Range of Contributions	Amount (in Rs cr)	No. of donations	Share of donations
Above Rs 50,00,00,001	Rs 50.25 cr	1	5.91%
Rs 1,00,00,001 to Rs 50,00,00,000	Rs 450.76 cr	83	53.00%
Rs 50,00,001 to Rs 1,00,00,000	Rs 80.106 cr	87	9.42%
Rs 10,00,001 to Rs 50,00,000	Rs 116.01 cr	424	13.64%
Rs 5,00,001 to Rs 10,00,000	Rs 39.688 cr	477	4.67%
Rs 1,00,001 to Rs 5,00,000	Rs 74.946 cr	2787	8.81%
Rs 1 lakh and below	Rs 38.678 cr	8308	4.55%
Total	Rs 850.438 cr	12167 donations	100%







Contact Details

Media and Journalist Helpline

+91 80103 94248

Email: adr@adrindia.org

https://adrindia.org/aboutadr/state-coordinators Maj Gen Anil Verma (Retd.)

Head, NEW & ADR

+91 87997 18472

anilverma@adrindia.org

Prof Jagdeep Chhokar

IIM Ahmedabad (Retd)

Founder, NEW & ADR

jchhokar@gmail.com

Prof Trilochan Sastry

IIM Bangalore

Founder, NEW & ADR

+919448353285,

tsastry@gmail.com

Disclaimer

Source for the data used in the report are the Audited accounts and donations reports submitted by the National Political Parties to the Income Tax Department and the Election Commission of India. ADR does not add or subtract any information, unless the EC changes the data. In particular, no unverified information from any other source is used. The data can be accessed from myneta.info/party and the websites of the ECI. While all effort has been made to ensure that the information is in keeping with what is mentioned in the statements submitted by the political parties, in case of discrepancy between information in this report and that given in their statements, the information reported by the political parties should be treated as correct. Association for Democratic Reforms (ADR), National Election Watch (NEW) and their volunteers are not responsible or liable for any direct, indirect special, or consequential damages, claims, demands, losses of any kind whatsoever, made, claimed, incurred or suffered by any party arising under or relating to the usage of data provided by ADR through this report.

It is to be noted that ADR undertakes great care and adopts utmost due diligence in analysing and dissemination of the audit and contribution reports of the political parties submitted with the Election Commission of India and respective state CEOs. Such information is only aimed at highlighting the increased misuse of money in our electoral and political process so as to facilitate a system of transparency, accountability and good governance and to enable voters to form an informed choice. Therefore, it is expected that anyone using this report shall undertake due care and utmost precaution while using the data provided by ADR. ADR is not responsible for any mishandling, discrepancy, inability to understand, misinterpretation or manipulation, distortion of the data in such a way so as to benefit or target a particular political party or politician or candidate.





Annexure-1 Details of Top 10 donations above Rs 20,000 to the National Parties

		Top 10 donations of	BJP, Financia	l Year 2022-23	
S.No.	Name	Complete Address of the Contributing Person/Company	PAN (Yes/No)	Amount of Contribution (Rs.)	Mode of Contribution *(Cheque/Demand Draft /cash)
1	Prudent Electoral Trust	G-15, Hans Bhawan, 1 Bahadurshah Zafar Marg, Nd- 110002	Yes	50,25,00,000	471, Hdfc Bank, K G Marg
2	Prudent Electoral Trust	G-15, Hans Bhawan, 1 Bahadurshah Zafar Marg, Nd- 110002	Yes	50,00,00,000	481, Hdfc Bank, K G Marg
3	Prudent Electoral Trust	G-15, Hans Bhawan, 1 Bahadurshah Zafar Marg, Nd- 110002	Yes	50,00,00,000	486, Hdfc Bank, K G Marg
4	Prudent Electoral Trust	G-15, Hans Bhawan, 1 Bahadurshah Zafar Marg, Nd- 110002	Yes	25,00,00,000	480, Hdfc Bank, K G Marg
5	B.G. Shirke Construction Technology Pvt Ltd	72-76, Mundhwa	Yes	15,00,00,000	374748, Bank Of Maharashtra, Deccan Gymkhana, Pune
6	Prudent Electoral Trust	G-15, Hans Bhawan, 1 Bahadurshah Zafar Marg, Nd- 110002	Yes	12,00,00,000	469, Hdfc Bank, K G Marg
7	Modern Road Makers Pvt Ltd	3Rd Floor, Irb Complex, Chandivali Farm,	Yes	10,00,00,000	131245, Union Bank Of India, Corporate & Sme Branch Powai
8	B.G. Shirke Construction Technology Pvt Ltd	72-76, Mundhwa	Yes	10,00,00,000	374749, Bank Of Maharashtra, Deccan Gymkhana, Pune
9	Prudent Electoral Trust	G-15, Hans Bhawan, 1 Bahadurshah Zafar Marg, Nd- 110002	Yes	10,00,00,000	464, Hdfc Bank, K G Marg
10	Prudent Electoral Trust	G-15, Hans Bhawan, 1 Bahadurshah Zafar Marg, Nd- 110002	Yes	10,00,00,000	478, Hdfc Bank, K G Marg

		Top 10 donations of INC, Financial	Year 2022-23		
S.No.	Name	Complete Address of the Contributing Person/Company	PAN (Yes/No)	Amount of Contribution (Rs.)	Mode of Contribution *(Cheque/Demand Draft /cash)
1	M/s. MKJ Enterprises Ltd.	Sagar Estate, 2, Civil Ghat Street. Kolkata.	Yes	10,00,00,000	Demand Draft, Axis Bank
2	M/s. MKJ Enterprises Ltd.	Sagar Estate, 2, Civil Ghat Street. Kolkata.	Yes	10,00,00,000	Demand Draft, Axis Bank
3	M/s. MKJ Enterprises Ltd.	Sagar Estate, 2, Civil Ghat Street, Kolkata.	Yes	5,00,00,000	Demand Draft, RBL Bank.
4	M/s. MKJ Enterprises Ltd.	Sagar Estate, 2, Civil Ghat Street. Kolkata.	Yes	5,00,00,000	Demand Draft, RBL Bank.
5	M/s. MKJ Enterprises Ltd.	Sagar Estate, 2, Civil Ghat Street. Kolkata.	Yes	5,00,00,000	Demand Draft, RBL Bank.
6	M/s. MKJ Enterprises Ltd.	Sagar Estate, 2, Civil Ghat Street. Kolkata.	Yes	5,00,00,000	Demand Draft, RBL Bank Ltd.
7	M/s. MKJ Enterprises Ltd.	Sagar Estate, 2, Civil Ghat Street. Kolkata.	Yes	5,00,00,000	Cheque, Axis Bank
8	Nuvoco Vistas Corporation Limited	L.B.S Road, Kurla (West) Mumbai	Yes	3,00,00,000	NEFT, BNP Paribas Bank.
9	Nuvoco Vistas Corporation Limited	L.B.S Road, Kurla (West) Mumbai	Yes	2,50,00,000	NEFT, BNP Paribas Bank.
10	Acilife Healthcare Private Limited	Commerce House-V, Prahladnagar, Corporate Road	Yes	2,00,00,000	NEFT, ICICI Bank.





		Top 10 donations o	f AAP, Finan	icial Year 2022-2	3
S.No.	Name	Complete Address of the Contributing Person/Company	PAN (Yes/No)	Amount of Contribution (Rs.)	Mode of Contribution *(Cheque/Demand Draft /cash)
1	Michael D Souza	#2102, Behind Kpt, Kuntikan, Bejai Mangalore 575004 Karnataka	Yes	50,00,000	Cheque, Canara Bank, Mangalore Balmatta Road
2	Michael D Souza	#2102, Behind Kpt, Kuntikan, Bejai Mangalore 575004 Karnataka	Yes	50,00,000	Cheque, Canara Bank, Balmatta Road, Mangaluru, Karnataka- 575001
3	Prudent Electoral Trust	G-15, Hans Bhawan, 1 Bahadurshah Zafar Marg, New Delhi-110002	Yes	45,00,000	Cheque, Hdfc Bank, Kailash Buiiding,K G Marg, Delhi
4	Prudent Electoral Trust	G-15, Hans Bhawan, 1 Gahadurshah Zafar Marg, New Delhi-110002	Yes	45,00,000	Cheque, Hdfc Bank, Kailash Buiiding,K G Marg, Deihi
5	Anees Ahmed	A-8, Epsilon Villas, Yemlur, Bangalore 560037 Karnataka	Yes	10,00,000	Cheque, Citibank, CITIBANK N A
6	Kulesh Bansal	D-1403, Purva Skywood, Siiver Country Road, Bangalore- 560068, Karnataka	Yes	10,00,000	Cheque, Idfc Bank, Anugopal Plaza.Bangaiore
7	Rajat Jain	702/04, Ansai Sunshine County, Sonipat, Haryana- 131029	Yes	10,00,000	Cheque, Icici Bank, Kondhwa
8	Shtikumar Suryanarayan	684/90/1,(Old 79/9B) Sunny Brooks , 14Th Street, Doddakanelly, Sarjapur Road, Bangalore 560035 (Karnataka)	Yes	10,00,000	Cheque, Citibank, CITIB4NK N A
9	Ameet Kkatyal	41, Golaghata Road, Sreebhunni, North Parganas, Kolkata, West Bengal-700048	Yes	9,00,000	Cheque, Kotak Mahindra Bank, Defence Colony, Delhi
10	Dayapatra Nevatia	Villa 81, Rbd Stillwaters, Siiver County Road, Bangalare- 560102	Yes	9,00,000	Cheque, Hdfc Bank, Bangalore Sarjapur Road

		Top 10 donations of CPI(M), Fina	ancial Year 2022-2	23	
S.No.	Name	Complete Address of the Contributing Person/Company	PAN (Yes/No)	Amount of Contribution (Rs.)	Mode of Contribution *(Cheque/Dem and Draft /cash)
1	Citu Karnataka State Committee	Suri Bhavan, No 40/5, 2Nd B Main 16Th Cross, Sampangiramnagar, Bangalore -27	Yes	51,80,000	Cheque
2	Kitex Ltd		Yes	30,00,000	Cheque
3	Muthoot Finace Ltd		Yes	25,00,000	Cheque
4	Elamaram Karim	13D Firozeshah Road, New Delhi	Yes	13,20,000	Online
5	John Brittas	138, South Avenue, New Delhi, 10B, Kgs Kowdia	Yes	13,20,000	Online
6	Bikas Ranjan	15 Firozeshah Road, New Delhi	Yes	13,20,000	Online
7	Sivadasan V	140, South Avenue, New Delhi	Yes	13,20,000	Online
8	P R Natarajan	315 V P House, Rafi Marg, New Delhi	Yes	12,00,000	Online
9	Vengtesh	508 V P House, Rafi Marg, New Delhi	Yes	12,00,000	Online
10	Biolagical E Limited		Yes	12,00,000	Cheque





		Top 10 donations of N	PEP, Financial Ye	ar 2022-23	
S.No.	Name	Complete Address of the Contributing Person/Company	PAN (Yes/No)	Amount of Contribution (Rs.)	Mode of Contribution *(Cheque/Demand Draft /cash)
1	Rimifull Shylla	Nongmynsong Umkdait Block Iii Shillong-793019	Yes	4,00,00,000	Online, IndusInd Bank Shillong
2	Ian Samuel	House no-28, Chinapatty Shillong East Khasi Hills-793001	Yes	75,00,000	RTGS, IndusInd Bank Shillong
3	Dominic Sutnga	C/o Ob Tarang Sunny Cottage Rilbong Shillong East Khasi Hills-793004	Yes	50,00,000	RTGS, IndusInd Bank Shillong
4	Meghalaya Cement Limited	Reg. Office Thangskai Po & Ps Lumshnong East Jaintia Hills Meghalaya-793210	Yes	50,00,000	Cheque, IndusInd Bank Shillong
5	Marak Ar L. Stone	C/o Avenue Near Firebrigade Football Ground, Lumsohphoh Shillong-793014, Ekh	Pan Incorrect	35,00,000	RTGS, IndusInd Bank Shillong
6	Sailen Nongrum	House No-49 Kynshi West Khasi Hills- 793120	Yes	35,00,000	Cheque, IndusInd Bank Shillong
7	Monjat Ali	63, Patharkata, West Garo Hills-794109	Yes	20,00,000	RTGS, IndusInd Bank Shillong
8	Rosondi Sangma	Atimara Purakhasia Jarangkhona- 794103	Yes	10,00,000	RTGS, IndusInd Bank Shillong
9	Gm Enterprise	Block-1, Mawlai Mawroh, Shillong	No	7,50,000	RTGS, IndusInd Bank Shillong
10	Thuilungh		No	5,00,000	IMPSP2A3056133072379024171201 0159456INWD48001NEFT Thullungliu Pamei P201006586493, Donor Address not Found, we are Giving Details as per Bank Statement Shows





Annexure – 2

Party-wise contributions from various Indian states & foreign countries: FY 2022-23

	Party-wise contribution	ns from various Ind	ian states & foreig	gn countries: FY 202	22-23 (in Rs cr)	
State	ВЈР	INC	AAP	NPEP	CPI(M)	Grand Total
Delhi	262.25	1.8424	10.9925	0	1.117	Rs 276.202 cr
Gujarat	157.645	2.664	0.2	0	0	Rs 160.509 cr
Maharashtra	87.328	7.513	1.377	0.025	0.03	Rs 96.273 cr
Karnataka	74.3533	3.9433	13.6375	0	0.598	Rs 92.532 cr
West Bengal	0.262	51.6924	0.344	0	0.0182	Rs 52.316 cr
Uttar Pradesh	22.1253	0.68	2.383	0	0.0114	Rs 25.199 cr
Telangana	20.7575	0.39	0.1405	0	0.1145	Rs 21.403 cr
Haryana	8.6271	2.1493	5.036	0	0.0245	Rs 15.837 cr
Nagaland	11.47	0	0	0	0	Rs 11.47 cr
Madhya Pradesh	10.3617	0.1105	0.997	0	0	Rs 11.469 cr
Rajasthan	3.5391	5.7784	0.5086	0	0	Rs 9.826 cr
Himachal Pradesh	8.6922	0.2525	0.026	0	0	Rs 8.9706 cr
Meghalaya	0.55	0.03	0	7.281	0	Rs 7.861 cr
Tamil Nadu	6.6796	0.36	0.0424	0	0.13	Rs 7.212 cr
Kerala	5.81	0.43	0.1485	0	0.195	Rs 6.584 cr
Tripura	5.1892	0	0	0	1.09	Rs 6.28 cr
Assam	5.9617	0.04	0.0926	0	0	Rs 6.094 cr
Andhra Pradesh	1.5643	0.23	0.176	0	0.223	Rs 2.193 cr
Arunachal Pradesh	2.03	0	0	0	0	Rs 2.03 cr
Punjab	0.3212	1.063	0.446	0	0	Rs 1.83 cr
Uttarakhand	1.1575	0	0.0289	0	0	Rs 1.186 cr
Dadra and Nagar Haveli	0.964	0	0	0	0	Rs 0.964 cr
Manipur	0.7863	0.05	0	0.003	0	Rs 0.839 cr
Goa	0.7	0	0.005	0	0	Rs 0.705 cr
Chhattisgarh	0.3051	0.1	0.1507	0	0	Rs 0.5558 cr
Odisha	0.19	0.01	0.2169	0	0	Rs 0.4169 cr
Chandigarh	0.1199	0.2811	0.0151	0	0	Rs 0.416 cr
Jharkhand	0.06	0.2676	0.015	0.0101	0	Rs 0.3527 cr
Bihar	0.1674	0.0417	0.0115	0	0	Rs 0.221 cr
Daman and Diu	0.17	0	0	0	0	Rs 0.17 cr
Puducherry	0.04	0	0	0	0	Rs 0.04 cr
Andaman & Nicobar	0.012	0	0	0	0	Rs 0.012 cr
Jammu & Kashmir	0.005	0.005	0	0	0	Rs 0.01 cr
USA	0	0	0.0627	0	0	Rs 0.0627 cr
Italy	0	0	0.0175	0	0	Rs 0.0175 cr
Dubai	0	0	0.01	0	0	Rs 0.01 cr
California	0	0	0.0076	0	0	Rs 0.0076 cr
United Kingdom	0	0	0.007	0	0	Rs 0.007 cr
United Arab Emirates	0	0	0.0046	0	0	Rs 0.0046 cr
Undeclared Address	19.6631	0	0	0.16	2.5251	Rs 22.348 cr
Grand Total	Rs 719.858 cr	Rs 79.924 cr	Rs 37.10 cr	Rs 7.479 cr	Rs 6.077 cr	Rs 850.438 cr





Annexure – 3
Sector-wise contributions from various Indian states & foreign countries: FY 2022-23

Secto	or-wise contributions from	various Indian state	es & foreign countries: F	7 2022-23 (in Rs cr)	
State	Corporate/Business Houses	Individual	Party Units/Union/Others	Undeclared Donor Name	Grand Total
Delhi	263.062	13.122	0.018	0	Rs 276.202 cr
Gujarat	134.64	25.645	0.028	0.196	Rs 160.509 cr
Maharashtra	77.539	18.606	0	0.1285	Rs 96.273 cr
Karnataka	71.296	20.655	0.568	0.0125	Rs 92.532 cr
West Bengal	45.615	6.688	0.0132	0	Rs 52.316 cr
Uttar Pradesh	11.8792	13.292	0.02	0.0078	Rs 25.199 cr
Telangana	10.965	8.588	0.005	1.845	Rs 21.403 cr
Haryana	3.117	12.568	0.1021	0.05	Rs 15.837 cr
Nagaland	10.00	1.4699	0	0	Rs 11.47 cr
Madhya Pradesh	9.219	2.25	0	0	Rs 11.469 cr
Rajasthan	1.304	8.517	0.0031	0.002	Rs 9.826 cr
Himachal Pradesh	6.785	2.1856	0	0	Rs 8.9706 cr
Meghalaya	1.295	6.566	0	0	Rs 7.861 cr
Tamil Nadu	4.618	2.574	0.02	0	Rs 7.212 cr
Kerala	4.53	1.994	0.06	0	Rs 6.584 cr
Tripura	2.311	3.969	0	0	Rs 6.28 cr
Assam	3.074	3.01	0.01	0	Rs 6.094 cr
Andhra Pradesh	1.071	1.105	0.005	0.012	Rs 2.193 cr
Arunachal Pradesh	0.03	2	0	0	Rs 2.03 cr
Punjab	0.33	1.49	0	0.01	Rs 1.83 cr
Uttarakhand	1.14	0.0289	0	0.0175	Rs 1.186 cr
Dadra and Nagar Haveli	0.81	0.154	0	0	Rs 0.964 cr
Manipur	0.187	0.638	0.014	0	Rs 0.839 cr
Goa	0.7	0.005	0	0	Rs 0.705 cr
Chhattisgarh	0.0893	0.4665	0	0	Rs 0.5558 cr
Odisha	0.11	0.3069	0	0	Rs 0.4169 cr
Chandigarh	0.0945	0.3096	0.012	0	Rs 0.416 cr
Jharkhand	0.1143	0.2384	0	0	Rs 0.3527 cr
Bihar	0.03	0.191	0	0	Rs 0.221 cr
Daman and Diu	0.1325	0.0375	0	0	Rs 0.17 cr





Sector-	wise contributions fron	n various Indian state	s & foreign countries: F	Y 2022-23 (in Rs cr)	
State	Corporate/Business Houses	Individual	Party Units/Union/Others	Undeclared Donor Name	Grand Total
Puducherry	0.04	0	0	0	Rs 0.04 cr
Andaman & Nicobar	0.012	0	0	0	Rs 0.012 cr
Jammu & Kashmir	0	0.01	0	0	Rs 0.01 cr
USA	0	0.0627	0	0	Rs 0.0627 cr
Italy	0	0.0175	0	0	Rs 0.0175 cr
Dubai	0	0.01	0	0	Rs 0.01 cr
California	0	0.0076	0	0	Rs 0.0076 cr
United Kingdom	0	0.007	0	0	Rs 0.007 cr
United Arab Emirates	0	0.0046	0	0	Rs 0.0046 cr
Undeclared Address	14.3547	7.8319	0.005	0.1566	Rs 22.348 cr
Grand Total	Rs 680.495 cr	Rs 166.621 cr	Rs 0.884 cr	Rs 2.438 cr	Rs 850.438 cr





Annexure – 4 Top 10 donors of National Parties for Financial Year- 2022-23

			Top 10 donors of Nat	ional Part	ies for Financial Ye	ar- 2022-23		
S.N o.	Donor Name	Donations	Complete Address of the Contributing Person/Company	PAN (Yes/ No)	Total Donations (Rs.)	Amount of Contribution (Rs.)	Mode of Contribution *(Cheque/Demand Draft /cash)	Party Name
		Prudent Electoral Trust	G-15, Hans Bhawan, 1 Bahadurshah Zafar Marg, Nd-110002	Yes		50,25,00,000	471, Hdfc Bank, K G Marg	ВЈР
		Prudent Electoral Trust	G-15, Hans Bhawan, 1 Bahadurshah Zafar Marg, Nd-110002	Yes		50,00,00,000	481, Hdfc Bank, K G Marg	ВЈР
		Prudent Electoral Trust	G-15, Hans Bhawan, 1 Bahadurshah Zafar Marg, Nd-110002	Yes		50,00,00,000	486, Hdfc Bank, K G Marg	ВЈР
		Prudent Electoral Trust	G-15, Hans Bhawan, 1 Bahadurshah Zafar Marg, Nd-110002	Yes		25,00,00,000	480, Hdfc Bank, K G Marg	ВЈР
		Prudent Electoral Trust	G-15, Hans Bhawan, 1 Bahadurshah Zafar Marg, Nd-110002	Yes		12,00,00,000	469, Hdfc Bank, K G Marg	ВЈР
		Prudent Electoral Trust	G-15, Hans Bhawan, 1 Bahadurshah Zafar Marg, Nd-110002	Yes		10,00,00,000	464, Hdfc Bank, K G Marg	ВЈР
		Prudent Electoral Trust	G-15, Hans Bhawan, 1 Bahadurshah Zafar Marg, Nd-110002	Yes		10,00,00,000	478, Hdfc Bank, K G Marg	ВЈР
		Prudent Electoral Trust	G-15, Hans Bhawan, 1 Bahadurshah Zafar Marg, Nd-110002	Yes		10,00,00,000	470, Hdfc Bank, K G Marg	ВЈР
1	Prudent Electoral Trust	Prudent Electoral Trust	G-15, Hans Bhawan, 1 Bahadurshah Zafar Marg, Nd-110002	Yes	2,57,15,00,000	10,00,00,000	468, Hdfc Bank, K G Marg	ВЈР
		Prudent Electoral Trust	G-15, Hans Bhawan, 1 Bahadurshah Zafar Marg, Nd-110002	Yes		5,00,00,000	465, Hdfc Bank, K G Marg	ВЈР
		Prudent Electoral Trust	G-15, Hans Bhawan, 1 Bahadurshah Zafar Marg, Nd-110002	Yes		5,00,00,000	493, Hdfc Bank, K G Marg	ВЈР
		Prudent Electoral Trust	G-15, Hans Bhawan, 1 Bahadurshah Zafar Marg, Nd-110002	Yes		5,00,00,000	473, Hdfc Bank, K G Marg	ВЈР
		Prudent Electoral Trust	G-15, Hans Bhawan, 1 Bahadurshah Zafar Marg, Nd-110002	Yes		5,00,00,000	475, Hdfc Bank, K G Marg	ВЈР
		Prudent Electoral Trust	G-15, Hans Bhawan, 1 Bahadurshah Zafar Marg, Nd-110002	Yes		5,00,00,000	476, Hdfc Bank, K G Marg	ВЈР
		Prudent Electoral Trust	G-15, Hans Bhawan, 1 Bahadurshah Zafar Marg, Nd-110002	Yes	-	2,00,00,000	479, Hdfc Bank, K G Marg	ВЈР
		Prudent Electoral Trust	G-15, Hans Bhawan , 1 Bahadur Shah Zafar Marg , Nd-110002	Yes	1	1,50,00,000	000488, Hdfc Bank	ВЈР
		Prudent Electoral Trust	G-15, Hans Bhawan, 1 Bahadurshah Zafar Marg, Nd-110002	Yes		50,00,000	494, Hdfc Bank, K G Marg	ВЈР





			Top 10 donors of Nat	ional Part	ies for Financial Ye	ar- 2022-23		
S.N o.	Donor Name	Donations	Complete Address of the Contributing Person/Company	PAN (Yes/ No)	Total Donations (Rs.)	Amount of Contribution (Rs.)	Mode of Contribution *(Cheque/Demand Draft /cash)	Party Name
		Prudent Electoral Trust	G-15, Hans Bhawan, 1 Bahadurshah Zafar Marg, New Delhi- 110002	Yes		45,00,000	Cheque, Hdfc Bank, Kailash Buiiding,K G Marg, Delhi	AAP
		Prudent Electoral Trust	G-15, Hans Bhawan, 1 Gahadurshah Zafar Marg, New Delhi- 110002	Yes		45,00,000	Cheque, Hdfc Bank, Kailash Buiiding,K G Marg, Deihi	AAP
		M/s. MKJ Enterprises Ltd.	Sagar Estate, 2, Civil Ghat Street. Kolkata.	Yes		10,00,00,000	Demand Draft, Axis Bank	INC
		M/s. MKJ Enterprises Ltd.	Sagar Estate, 2, Civil Ghat Street. Kolkata.	Yes		10,00,00,000	Demand Draft, Axis Bank	INC
		M/s. MKJ Enterprises Ltd.	Sagar Estate, 2, Civil Ghat Street, Kolkata.	Yes		5,00,00,000	Demand Draft, RBL Bank.	INC
2	M/s. MKJ Enterprises Ltd.	M/s. MKJ Enterprises Ltd.	Sagar Estate, 2, Civil Ghat Street. Kolkata.	Yes	45,00,00,000	5,00,00,000	Demand Draft, RBL Bank.	INC
		M/s. MKJ Enterprises Ltd.	Sagar Estate, 2, Civil Ghat Street. Kolkata.	Yes		5,00,00,000	Demand Draft, RBL Bank.	INC
		M/s. MKJ Enterprises Ltd.	Sagar Estate, 2, Civil Ghat Street. Kolkata.	Yes		5,00,00,000	Demand Draft, RBL Bank Ltd.	INC
		M/s. MKJ Enterprises Ltd.	Sagar Estate, 2, Civil Ghat Street. Kolkata.	Yes		5,00,00,000	Cheque, Axis Bank	INC
	D.C. Childre	B.G. Shirke Construction Technology Pvt Ltd	72-76, Mundhwa	Yes	35,00,00,000	15,00,00,000	374748, Bank Of Maharashtra, Deccan Gymkhana, Pune	ВЈР
3	B.G. Shirke Constructio n Technology	B.G. Shirke Construction Technology Pvt Ltd	72-76, Mundhwa	Yes		10,00,00,000	374749, Bank Of Maharashtra, Deccan Gymkhana, Pune	ВЈР
	Pvt Ltd	B G Shirke Construction Technology Pvt Ltd	72-76, Mundhwa, Pune-411036	Yes		10,00,00,000	629249, Bank Of Mahrashtra, Deccan Gymkhana Pune, 18- 01-2023	ВЈР
		P.C. Realty	Bengaluru	Yes		2,00,00,000	RTGS, Sbi, Malleshwaram	ВЈР
		P.C. Realty	Bengaluru	Yes		2,00,00,000	RTGS, Sbi, Malleshwaram	BJP
		P.C. Realty	Bengaluru	Yes	10,25,00,000	1,50,00,000	RTGS, Canara Bank, Kodandarampura, Bengaluru	ВЈР
4	P.C. Realty	P.C. Realty	Bengaluru	Yes		1,00,00,000	RTGS, Sbi, Malleshwaram	ВЈР
		P.C. Realty	Bengaluru	Yes		1,00,00,000	RTGS, Canara Bank, Kodandarampura, Bengaluru	ВЈР
		P.C. Realty	Bengaluru	Yes		1,00,00,000	RTGS, Canara Bank, Kodandarampura, Bengaluru	ВЈР





			Top 10 donors of Nati	ional Part	ies for Financial Yea	ar- 2022-23		
S.N o.	Donor Name	Donations	Complete Address of the Contributing Person/Company	PAN (Yes/ No)	Total Donations (Rs.)	Amount of Contribution (Rs.)	Mode of Contribution *(Cheque/Demand Draft /cash)	Party Name
		P.C. Realty	Bengaluru	Yes		1,00,00,000	RTGS, Canara Bank, Kodandarampura, Bengaluru	ВЈР
		P.C. Realty	Bengaluru	Yes		50,00,000	RTGS, Sbi, Malleshwaram	BJP
		P.C. Realty	Bengaluru	Yes		25,00,000	RTGS, Canara Bank, Kodandarampura, Bengaluru	ВЈР
5	Ace Constructio	Ace Construction /Jackson Patton	House No. 385, Duncan Bosti, Dimapur Sadar, Dimapur, Nagaland - 797112	Yes	- 10 00 00 000	5,00,00,000	RTGS, Icici Bank	ВЈР
)	n/Jackson Patton	Ace Construction /Jackson Patton	House No. 385, Duncan Bosti, Dimapur Sadar, Dimapur, Nagaland - 797112	Yes	10,00,00,000 -	5,00,00,000	RTGS, Icici Bank, Dimpaur	ВЈР
6	Modern Road Makers Pvt Ltd	Modern Road Makers Pvt Ltd	3Rd Floor, Irb Complex, Chandivali Farm,	Yes	10,00,00,000	10,00,00,000	131245, Union Bank Of India, Corporate & Sme Branch Powai	ВЈР
	Bharatha Swamukti Sams	Bharatha Swamukti Sams	108 Sarang Of Unitech Parkway Apts 1St Main Road, Shivanagara, Rajajinagara, Bengaluru - 560010,Karnataka	Yes	9,26,00,000	4,90,00,000	Online, Refer Note 1	AAP
7		Bharatha Swamukti Sams	108 Sarang Of Unitech Parkway Apts 1St Main Road, Shivanagara, Rajajinagara, Bengaluru - 560010,Karnataka	Yes		3,36,00,000	Online, Refer Note 1	ААР
		Bharatha Swamukti Sams	108 Sarang Of Unitech Parkway Apts 1St Main Road, Shivanagara, Rajajinagara, Bengaluru - 560010,Karnataka	Yes		1,00,00,000	Online, Refer Note 1	ААР
8	Mang	Mang Family Office Llp	Bengaluru	Yes	7 50 00 000	5,00,00,000	RTGS, Canara Bank, Kodandarampura, Bengaluru	ВЈР
0	Family Office Llp	Mang Family Office Llp	Bengaluru	Yes	7,50,00,000	2,50,00,000	RTGS, Canara Bank, Kodandarampura, Bengaluru	ВЈР
		Pacific Exports	Madyapradesh	Yes		2,00,00,000	RTGS, Canara Bank, Kodandarampura, Bengaluru	ВЈР
	Pacific	Pacific Exports	Madya Pradesh	Yes	6 50 00	1,50,00,000	RTGS, Canara Bank, Kodandarampura, Bengaluru	ВЈР
9	Exports	Pacific Exports	Bengaluru	Yes	- 6,50,00,000	1,00,00,000	RTGS, Canara Bank, Kodandarampura, Bengaluru	ВЈР
		Pacific Exports	Bengaluru	Yes		1,00,00,000	RTGS, Sbi, Malleshwaram, Bengaluru	ВЈР





			Top 10 donors of Nat	ional Part	ies for Financial Ye	ar- 2022-23		
S.N o.	Donor Name	Donations	Complete Address of the Contributing Person/Company	PAN (Yes/ No)	Total Donations (Rs.)	Amount of Contribution (Rs.)	Mode of Contribution *(Cheque/Demand Draft /cash)	Party Name
		Pacific Exports	Bengaluru	Yes		50,00,000	RTGS, Canara Bank, Kodandarampura, Bengaluru	ВЈР
		Pacific Exports	Bengaluru	Yes		50,00,000	RTGS, Canara Bank, Kodandarampura, Bengaluru	ВЈР
		Ghcl Ltd	B-38, Ghcl House, Institutional Area, Sector-1, Noida, Uttar pradesh-201301	Yes		1,00,00,000	900726, Hdfc Bank, Navrangpura, Ahmedabad- 380114,	ВЈР
	Ghcl Ltd	Ghcl Ltd	B-38, Ghcl House, Institutional Area, Sector-1, Noida, Uttar pradesh-201301	Yes	5,50,30,000	1,00,00,000	900727, Hdfc Bank, Navrangpura, Ahmedabad- 380114,	ВЈР
10		Ghcl Ltd	B-38, Ghcl House, Institutional Area, Sector-1, Noida, Uttar pradesh-201301	Yes		1,00,00,000	900728, Hdfc Bank, Navrangpura, Ahmedabad- 380114,	ВЈР
10		Ghcl Ltd	B-38, Ghcl House, Institutional Area, Sector-1, Noida, Uttar pradesh-201301	Yes		1,00,00,000	900729, Hdfc Bank, Navrangpura, Ahmedabad- 380114,	ВЈР
		Ghcl Ltd	B-38, Ghcl House, Institutional Area, Sector-1, Noida, Uttar pradesh-201301	Yes		1,00,00,000	900730, Hdfc Bank, Navrangpura, Ahmedabad- 380114,	ВЈР
		Ghcl Ltd	GHCL House Ahmedabad.	Yes		50,00,000	Cheque, IDBI Bank	INC
		Ghcl Ltd	Madurai Rural	Yes		30,000	Cheque	CPI(M)
	Total	Donations decla	red by Top 10 Donors	•	Rs	3,96,16,30,000	(Rs 396.163 Crores)	