



# **Press Release**

# <u>Delhi Assembly Elections 2020</u> <u>Analysis of Vote Share and Margin of Victory of MLAs</u>

# **Association for Democratic Reforms**

T-95, C.L. House, 2<sup>nd</sup> Floor,
Near Gulmohar Commercial Complex
Gautam Nagar,
New Delhi-110 049
Phone: +91-011-4165-4200

Fax: +91-11-46094248 Email: adr@adrindia.org

To report any electoral violations and malpractices during elections download the Election Watch Reporter (Android App)

https://play.google.com/store/apps/details?id=com.webrosoft.election\_watch\_reporter





# Contents

Summary and Highlights	3
Vote Share of MLAs	
Margin of Victory for MLAs	
Performance of Women MLAs in Delhi Assembly Elections, 2020	12
Performance of Re-elected MLAs in Delhi Assembly Elections, 2020	13
Details of NOTA	14
Vote Share and Margin of Victory of MLAs in Delhi Assembly Elections	1
DISCLAIMER	. 2





# **Summary and Highlights**

ADR and Delhi Election Watch (DEW) have analysed the vote share for the 70 constituencies in the Delhi Assembly Elections, 2020.

#### **Vote Share of MLAs**

- The MLAs of the Delhi Assembly Elections, 2020 won by an average of **54.53** % of total votes polled. In the 2015 elections MLAs won by an average of **54.58**% % of total votes polled.
- 53(76%) MLAs won with 50% and above of the total votes polled in their constituency.
- 17(24%) MLAs won with less than 50% of the total votes polled in their constituency.
- 33(77%) out of 43 MLAs analysed with declared criminal cases have won with a vote share of 50% and above.
- 38(73%) out of 52 crorepati MLAs analysed have won with a vote share of 50% and above.

#### **Margin of Victory**

- 2 MLAs have won with margin of victory of less than 1000 votes.
- 8 MLAs have won with more than 30% of margin of victory.

#### MLAs with Declared Criminal Cases and their Margin of Victory:

- 1. 26(60%) out of 43 MLAs with declared criminal cases have won against a runner up with a clean background.
- 2. Among these 26 MLAs, 9 MLAs have won with more than 20% margin of victory.
- 3. Among these, Sanjeev Jha (Aam Aadmi Party) from Burari constituency won with 39.67 % margin of victory.
- **4.** There are 8 MLAs with a clean background who have won against a runner up with declared criminal cases. Out of these 8 MLAs, 6 MLAs have won with more than 10 % margin of victory.

### Crorepati MLAs and their Margin of Victory:

- 1. 15 out of 52 crorepati MLAs have won against a non-crorepati runners up.
- 2. Among these 15 MLAs, 6 MLAs have won with more than 20 % margin of victory.
- 3. There are 11 non-crorepati MLAs who have won against crorepati runners up. 4 of them have won with more than 20% margin of victory.





#### **Performance of Women MLAs**

- Among the 70 MLAs, 8 women have been analysed.
- All of them won with 45% and above of vote share in their constituencies.

Among the women MLAs, Bhavna Gaur (Aam Aadmi Party) from Palam Constituency has won with the highest vote share, i.e. 59.15 % in her constituency and 20.89% of margin of victory

#### **Performance of Re-elected MLAs**

- Out of total 45 re-elected MLAs **32** have won with more than 50% of vote share.
- 13 re-elected MLAs have won with less than 10% of margin of victory whereas 12 have won with more than 20% of margin of victory.

#### NOTA

• The NOTA button instated by the ECI in 2013 gave the voters an options of rejecting all the candidates in their constituency. Out of 92, 85,593 votes polled in Delhi Assembly, 2020, **43,108 (0.46%)** were polled for NOTA. Out of 89, 82,225 votes polled in Delhi Assembly, 2015, **35,897 (0.39%)** were polled for NOTA.





# **Vote Share of MLAs**

The percentage of vote share was calculated by dividing the votes polled for the MLA by the total number of valid votes polled. The value of vote share represents votes won by the winning candidates among the total number of valid votes polled.

Votes Share = (<u>Total Votes Polled for MLA</u>) (<u>Total No. of Valid Votes Polled</u>)

The MLAs of the Delhi Assembly Elections, 2020 won by an average of **54.53** % of total votes polled. In the 2015 elections MLAs won by an average of **54.58**% % of total votes polled.

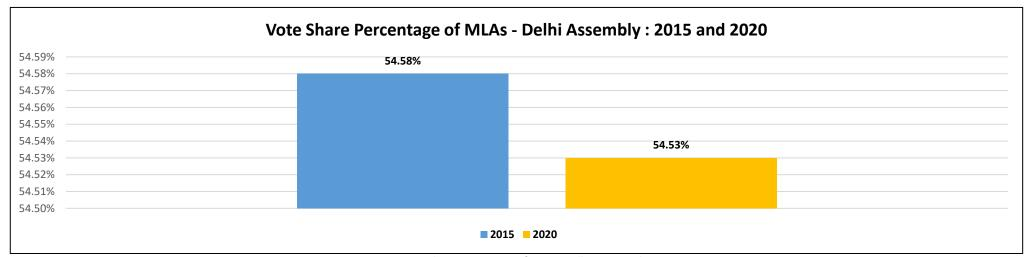


Figure: Vote Share Percentage of MLAs- Delhi: 2015 and 2020





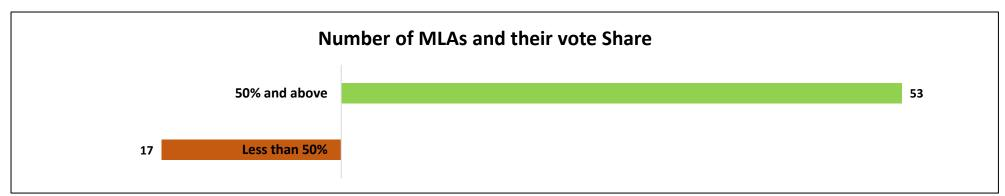


Figure: No. of MLAs- Vote Share

<u>MLAs with highest vote share</u>: 53(76%) MLAs won with 50% and above of the total votes polled in their constituency. The top 3 MLAs who have attained the highest vote share during the Delhi Assembly Elections, 2020 are given below:

S.No.	MLA	Party	Constituency	Total Valid Votes in The Constituency	Total Votes polled for Winner	% of Vote Share
1	SHOAIB IQBAL	Aam Aadmi Party	MATIA MAHAL	88570	67282	75.96%
2	Mukesh Kumar Ahlawat	Aam Aadmi Party	SULTANPUR MAJRA(SC)	112125	74573	66.51%
3	AMANATULLAH KHAN	Aam Aadmi Party	OKHLA	197431	130367	66.03%

Table: MLAs with the highest vote share

<u>MLAs with Least Vote Share</u>: 17(24%) MLAs won with less than 50% of the total votes polled in their constituency. The 3 MLAs who have attained the least vote share during the Delhi Assembly Elections, 2020 are given below:

S.No.	MLA	Party	Constituency	Total Valid Votes in The Constituency	Total Votes polled for Winner	% of Vote Share
1	MADAN LAL	Aam Aadmi Party	KASTURBA NAGAR	91710	37100	40.45%
2	ANIL KUMAR BAJPAI	Bharatiya Janata Party	GANDHI NAGAR	114507	48824	42.64%
3	PAWAN SHARMA	Aam Aadmi Party	ADARSH NAGAR	103752	46892	45.20%

Table: MLAs with least vote share





# **Party Wise Vote Share**

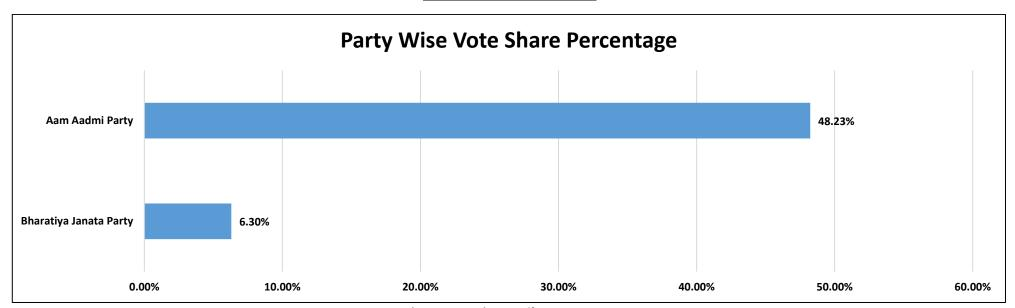


Figure: Party Wise Vote Share Percentage

Party	Number of MLA	Vote Share Percentage
Aam Aadmi Party	62	48.23%
Bharatiya Janata Party	8	6.30%
Total	70	54.53%

**Table: Party wise Vote Share of MLAs** 





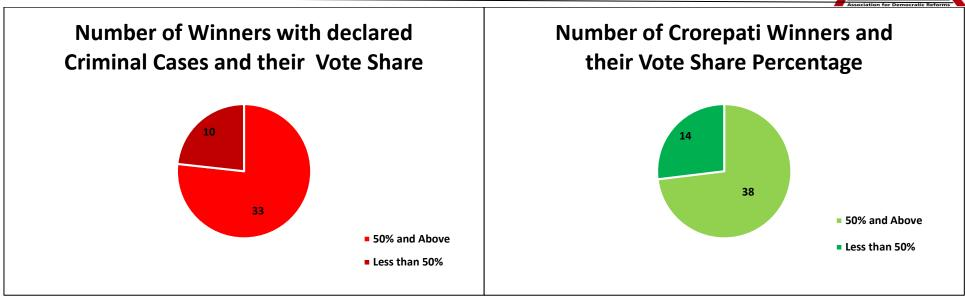


Figure: Vote Share of MLAs with declared criminal cases and Crorepati MLAs

<u>MLAs with Declared Criminal Cases and their Vote Share</u>: 33(77%) out of 43 MLAs analysed with declared criminal cases have won with a vote share of 50% and above.

Crorepati MLAs and their Vote Share: 38(73%) out of 52 crorepati MLAs analysed have won with a vote share of 50% and above.





# Margin of Victory for MLAs

Margin of Victory = Vote Polled for Winners - Votes Polled for the Runner Up

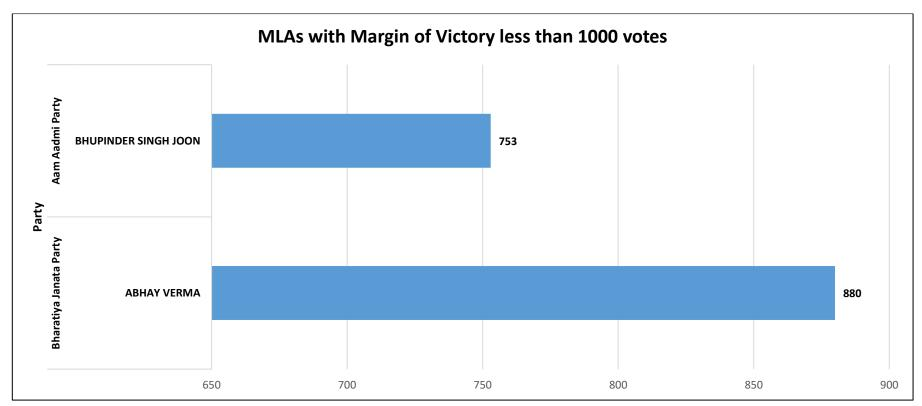


Figure: MLAs with Margin of Victory less than 1000 votes





## **MLAs with Margin of Victory less than 1000 votes:** The details of MLAs with Margin of Victory less than 1000 votes are given below:

S.N		Total Valid Votes in The			Votes Polled	% of Vote share for			Votes Polled for	% of Votes Polled for	Margin of	% Margin
0.	Constituency	Constituency	Winner	Party	for Winner	Winner	Runners up	Party	Runners up	Runners up	Victory	of Victory
			BHUPINDER	Aam Aadmi			SAT PRAKASH	Bharatiya				
1	BIJWASAN	124972	SINGH JOON	Party	57271	45.83%	RANA	Janata Party	56518	45.22%	753	0.60%
			ABHAY	Bharatiya				Aam Aadmi				
2	LAXMI NAGAR	136820	VERMA	Janata Party	65735	48.04%	NITIN TYAGI	Party	64855	47.40%	880	0.64%

Table: MLAs with Margin of Victory less than 1000 votes

# **MLAs with Margin of Victory more than 30%:** The details of MLAs with Margin of Victory more than 30% are given below:

		Total Valid				% of Vote			Votes	% of Votes	Margin	
		Votes in The			Votes Polled	share for			Polled for	Polled for	of	% Margin
S.No.	Constituency	Constituency	Winner	Party	for Winner	Winner	Runners up	Party	Runners up	Runners up	Victory	of Victory
				Aam Aadmi			RAVINDER	Bharatiya				
1	MATIA MAHAL	88570	SHOAIB IQBAL	Party	67282	75.96%	GUPTA	Janata Party	17041	19.24%	50241	56.72%
			Mukesh									
	SULTANPUR		Kumar	Aam Aadmi			Ram Chander	Bharatiya				
2	MAJRA(SC)	112125	Ahlawat	Party	74573	66.51%	Chawriya	Janata Party	26521	23.65%	48052	42.86%
			RAJENDRA	Aam Aadmi				Lok Jan Shakti				
3	SEEMA PURI(SC)	134291	PAL GAUTAM	Party	88392	65.82%	SANT LAL	Party	32284	24.04%	56108	41.78%
				Aam Aadmi			SHAILENDRA	Janata Dal				
4	BURARI	222256	SANJEEV JHA	Party	139598	62.81%	KUMAR	(United)	51440	23.14%	88158	39.67%
			PARLAD				SUMAN					
			SINGH	Aam Aadmi			KUMAR	Bharatiya				
5	CHANDNI CHOWK	77199	SAWHNEY	Party	50891	65.92%	GUPTA	Janata Party	21307	27.60%	29584	38.32%
			DINESH	Aam Aadmi			Shiv Charan	Janata Dal				
6	SANGAM VIHAR	116666	MOHANIYA	Party	75345	64.58%	Lal Gupta	(United)	32823	28.13%	42522	36.45%
			AMANATULLA	Aam Aadmi			BRAHAM	Bharatiya				
7	OKHLA	197431	H KHAN	Party	130367	66.03%	SINGH	Janata Party	58540	29.65%	71827	36.38%
			IMRAN	Aam Aadmi				Bharatiya				
8	BALLIMARAN	101532	HUSSAIN	Party	65644	64.65%	LATA	Janata Party	29472	29.03%	36172	35.63%

Table: MLAs with Margin of Victory more than 30%

<sup>\*</sup>Margin of Victory = Votes polled for winner – Votes Polled for the runners up








Figure: Margin of Victory of MLAs with declared criminal cases and Crorepati MLAs

#### MLAs with Declared Criminal Cases and their Margin of Victory:

- 5. 26(60%) out of 43 MLAs with declared criminal cases have won against a runner up with a clean background.
- 6. Among these 26 MLAs, 9 MLAs have won with more than 20% margin of victory.
- 7. Among these, Sanjeev Jha (Aam Aadmi Party) from Burari constituency won with 39.67 % margin of victory.
- **8.** There are 8 MLAs with a clean background who have won against a runner up with declared criminal cases. Out of these 8 MLAs, 6 MLAs have won with more than 10 % margin of victory.

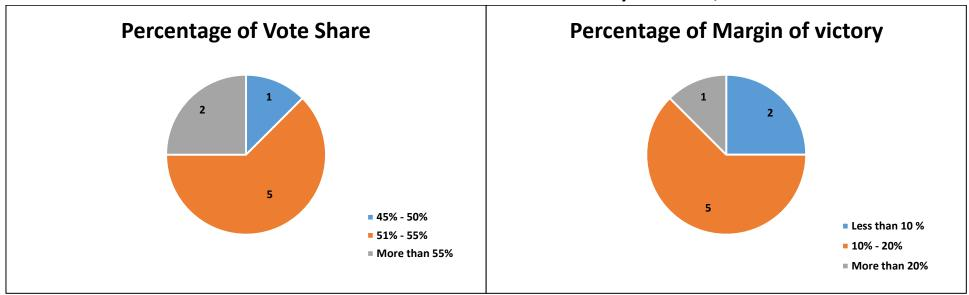
## **Crorepati MLAs and their Margin of Victory**:

- **4.** 15 out of 52 crorepati MLAs have won against a non-crorepati runners up.
- 5. Among these 15 MLAs, 6 MLAs have won with more than 20 % margin of victory.
- **6.** There are 11 non-crorepati MLAs who have won against crorepati runners up. 4 of them have won with more than 20% margin of victory.





# Performance of Women MLAs in Delhi Assembly Elections, 2020



**Figure: Performance of Women MLAs** 

- Among the 70 MLAs, 8 women have been analysed.
- All of them won with 45% and above of vote share in their constituencies.
- Among the women MLAs, Bhavna Gaur (Aam Aadmi Party) from Palam Constituency has won with the highest vote share, i.e. 59.15 % in her constituency and 20.89% of margin of victory.





# Performance of Re-elected MLAs in Delhi Assembly Elections, 2020

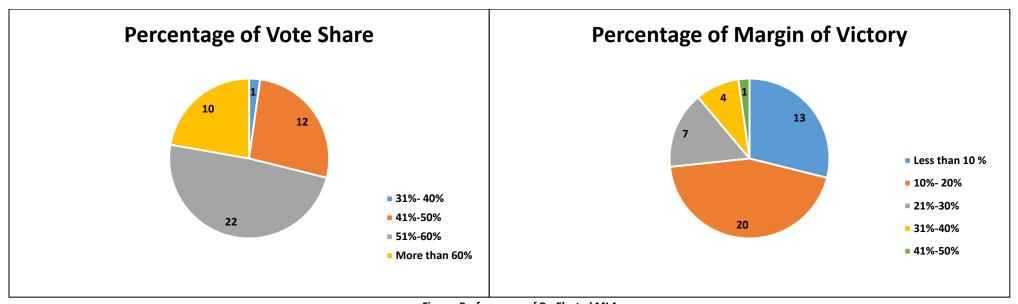


Figure: Performance of Re-Elected MLAs

Percentage Range	Vote Share	Margin of Victory
Less than 10 %	0	13
10%- 20%	0	20
21%-30%	0	7
31%-40%	1	4
41%- 50%	12	1
51% to 60 %	22	0
More than 60 %	10	0

Table: Performance of Re-Elected MLAs

- Out of total 45 re-elected MLAs 32 have won with more than 50% of vote share.
- 13 re-elected MLAs have won with less than 10% of margin of victory whereas 12 have won with more than 20% of margin of victory.





# **Details of NOTA**

- The NOTA button instated by the ECI in 2013 gave the voters an options of rejecting all the candidates in their constituency. Out of 92, 85,593 votes polled in Delhi Assembly, 2020, 43,108 (0.46%) were polled for NOTA. Out of 89, 82,225 votes polled in Delhi Assembly, 2015, 35,897 (0.39%) were polled for NOTA.
- The top ten constituencies with highest votes polled for NOTA are as follows:

S.No.	Constituency	Total Valid Votes in The Constituency	Votes Polled for Winner	% of Vote share for Winner	Votes Polled for Runners up	% of Votes Polled for Runners up	Margin of Victory	% Margin of Victory	Votes Polled for NOTA	Votes Polled for NOTA %
1	MATIALA	261315	139010	53.20%	110935	42.45%	28075	10.74%	1602	0.61%
2	BURARI	222256	139598	62.81%	51440	23.14%	88158	39.67%	1206	0.54%
3	KIRARI	173432	86312	49.77%	80658	46.51%	5654	3.26%	1071	0.62%
4	BAWANA(SC)	197842	95715	48.38%	84189	42.55%	11526	5.83%	1046	0.53%
5	VIKASPURI	239316	133898	55.95%	91840	38.38%	42058	17.57%	1034	0.43%
6	SEEMA PURI(SC)	134291	88392	65.82%	32284	24.04%	56108	41.78%	1002	0.75%
7	MUNDKA	167905	90293	53.78%	71135	42.37%	19158	11.41%	903	0.54%
8	SANGAM VIHAR	116666	75345	64.58%	32823	28.13%	42522	36.45%	872	0.75%
9	NANGLOI JAT	151272	74444	49.21%	62820	41.53%	11624	7.68%	862	0.57%
10	VISHWAS NAGAR	125233	65830	52.57%	49373	39.42%	16457	13.14%	854	0.68%

Table: Top 10 Constituencies with highest votes polled for NOTA





# Vote Share and Margin of Victory of MLAs in Delhi Assembly Elections

		Total Valid Votes in The			Votes Polled for	% of Vote share for			Votes Polled for	% of Votes Polled for	Margin of	% Margin of	Votes Polled for	Votes Polled for
S.No.	Constituency	Constituency	Winner	Party	Winner	Winner	Runners Up	Party	Runners up	Runners up	Victory	Victory	NOTA	NOTA %
1	ADARSH NAGAR	103752	Pawan Sharma	Aam Aadmi Party	46892	45.20%	Raj Kumar Bhatia	Bharatiya Janata Party	45303	43.66%	1589	1.53%	419	0.40%
	AMBEDKAR			Aam Aadmi			Khushiram	Bharatiya		1010011				0.1011
2	NAGAR(SC)	101003	Ajay Dutt	Party	62871	62.25%	Chunar	Janata Party	34544	34.20%	28327	28.05%	496	0.49%
	- (/		<b>J</b> . 7	Aam Aadmi				Bharatiya						
3	BABARPUR	142736	Gopal Rai	Party	84776	59.39%	Naresh Gaur	Janata Party	51714	36.23%	33062	23.16%	330	0.23%
			Ramvir Singh	Bharatiya			Ram Singh	Aam Aadmi						
4	BADARPUR	191460	Bidhuri	Janata Party	90082	47.05%	Netaji	Party	86363	45.11%	3719	1.94%	750	0.39%
				Aam Aadmi			Vijay Kumar	Bharatiya						
5	BADLI	139638	Ajesh Yadav	Party	69357	49.67%	Bhagat	Janata Party	40234	28.81%	29123	20.86%	608	0.44%
			•	Aam Aadmi			<u> </u>	Bharatiya						
6	BALLIMARAN	101532	Imran Hussain	Party	65644	64.65%	Lata	Janata Party	29472	29.03%	36172	35.63%	340	0.33%
				Aam Aadmi			Ravinder	Bharatiya						
7	BAWANA(SC)	197842	Jai Bhagwan	Party	95715	48.38%	Kumar	Janata Party	84189	42.55%	11526	5.83%	1046	0.53%
			Bhupinder	Aam Aadmi			Sat Prakash	Bharatiya						
8	BIJWASAN	124972	Singh Joon	Party	57271	45.83%	Rana	Janata Party	56518	45.22%	753	0.60%	448	0.36%
				Aam Aadmi			Shailendra	Janata Dal						
9	BURARI	222256	Sanjeev Jha	Party	139598	62.81%	Kumar	(United)	51440	23.14%	88158	39.67%	1206	0.54%
	CHANDNI		Parlad Singh	Aam Aadmi			Suman Kumar	Bharatiya						
10	CHOWK	77199	Sawhney	Party	50891	65.92%	Gupta	Janata Party	21307	27.60%	29584	38.32%	263	0.34%
			Kartar Singh	Aam Aadmi			Brahm Singh	Bharatiya						
11	CHHATARPUR	141283	Tanwar	Party	69411	49.13%	Tanwar	Janata Party	65691	46.50%	3720	2.63%	709	0.50%
			Virender Singh	Aam Aadmi				Bharatiya						
12	DELHI CANTT	58926	Kadian	Party	28971	49.17%	Manish Singh	Janata Party	18381	31.19%	10590	17.97%	280	0.48%
			Prakash @	Aam Aadmi				Bharatiya						
13	DEOLI(SC)	150316	Prakash Jarwal	Party	92575	61.59%	Arvind Kumar	Janata Party	52402	34.86%	40173	26.73%	703	0.47%
				Aam Aadmi			Parduymn	Bharatiya						
14	DWARKA	136338	Vinay Mishra	Party	71003	52.08%	Rajput	Janata Party	56616	41.53%	14387	10.55%	578	0.42%
	GANDHI		Anil Kumar	Bharatiya			Naveen	Aam Aadmi						
15	NAGAR	114507	Bajpai	Janata Party	48824	42.64%	Chaudhary	Party	42745	37.33%	6079	5.31%	326	0.28%
				Bharatiya			Shridutt	Aam Aadmi						
16	GHONDA	142137	Ajay Mahawar	Janata Party	81797	57.55%	Sharma	Party	53427	37.59%	28370	19.96%	512	0.36%



											A	ssociation for Dem	ocratic Reforms	
		Total Valid Votes in The			Votes Polled for	% of Vote share for			Votes Polled for	% of Votes Polled for	Margin of	% Margin of	Votes Polled for	Votes Polled for
S.No.	Constituency	Constituency	Winner	Party	Winner	Winner	Runners Up	Party	Runners up	Runners up	Victory	Victory	NOTA	NOTA %
			Surendra	Aam Aadmi				Bharatiya						
17	GOKALPUR(SC)	166196	Kumar	Party	88452	53.22%	Ranjeet Singh	Janata Party	68964	41.50%	19488	11.73%	456	0.27%
	GREATER		Saurabh	Aam Aadmi				Bharatiya						
18	KAILASH	108548	Bharadwaj	Party	60372	55.62%	Shikha Roy	Janata Party	43563	40.13%	16809	15.49%	586	0.54%
			Raj Kumari	Aam Aadmi			Tajinder Pal	Bharatiya						
19	HARI NAGAR	108232	Dhillon	Party	58087	53.67%	Singh Bagga	Janata Party	37956	35.07%	20131	18.60%	592	0.55%
				Aam Aadmi				Bharatiya						
20	JANAKPURI	124881	Rajesh Rishi	Party	67968	54.43%	Ashish Sood	Janata Party	53051	42.48%	14917	11.94%	691	0.55%
				Aam Aadmi			Impreet Singh	Bharatiya						
21	JANGPURA	88703	Praveen Kumar	Party	45133	50.88%	Bakshi	Janata Party	29070	32.77%	16063	18.11%	419	0.47%
				Aam Aadmi			Dharambir	Bharatiya						
22	KALKAJI	106910	Atishi	Party	55897	52.28%	Singh	Janata Party	44504	41.63%	11393	10.66%	551	0.52%
	KARAWAL		Mohan Singh	Bharatiya			Durgesh	Aam Aadmi						
23	NAGAR	191186	Bisht	Janata Party	96721	50.59%	Pathak	Party	88498	46.29%	8223	4.30%	373	0.20%
	KAROL			Aam Aadmi			Yogender	Bharatiya						
24	BAGH(SC)	108461	Vishesh Ravi	Party	67494	62.23%	Chandoliya	Janata Party	35734	32.95%	31760	29.28%	447	0.41%
	KASTURBA			Aam Aadmi			Ravinder	Bharatiya						
25	NAGAR	91710	Madan Lal	Party	37100	40.45%	Choudhry	Janata Party	33935	37.00%	3165	3.45%	463	0.50%
				Aam Aadmi				Bharatiya						
26	KIRARI	173432	Rituraj Govind	Party	86312	49.77%	Anil Jha	Janata Party	80658	46.51%	5654	3.26%	1071	0.62%
				Aam Aadmi				Bharatiya						
27	KONDLI(SC)	128680	Kuldeep Kumar	Party	68348	53.11%	Raj Kumar	Janata Party	50441	39.20%	17907	13.92%	557	0.43%
	KRISHNA		S. K. Bagga	Aam Aadmi				Bharatiya						
28	NAGAR	146855	(Advocate)	Party	72111	49.10%	Dr. Anil Goyal	Janata Party	68116	46.38%	3995	2.72%	532	0.36%
				Bharatiya				Aam Aadmi						
29	LAXMI NAGAR	136820	Abhay Verma	Janata Party	65735	48.04%	Nitin Tyagi	Party	64855	47.40%	880	0.64%	550	0.40%
				Aam Aadmi				Bharatiya						
30	MADIPUR(SC)	115074	Girish Soni	Party	64440	56.00%	Kailash Sankla	Janata Party	41721	36.26%	22719	19.74%	517	0.45%
	MALVIYA			Aam Aadmi			Shailender	Bharatiya						
31	NAGAR	89778	Somnath Bharti	Party	52043	57.97%	Singh	Janata Party	33899	37.76%	18144	20.21%	549	0.61%
	MANGOL			Aam Aadmi			Karam Singh	Bharatiya						
32	PURI(SC)	126685	Rakhi Birla	Party	74154	58.53%	Karma	Janata Party	44038	34.76%	30116	23.77%	657	0.52%
				Aam Aadmi	<u>-</u>		Ravinder	Bharatiya						
33	MATIA MAHAL	88570	Shoaib Iqbal	Party	67282	75.96%	Gupta	Janata Party	17041	19.24%	50241	56.72%	216	0.24%



Total Valid   Votes in The   Constituency   Const												A	ssociation for Dem	ocratic Reforms	
MATIALA   261315   Gulab Singh   Party   19010   53.20%   Rajesh Gahlot   Janata Party   110935   42.45%   28075   10.74%   1602   0.61%   Aam Aadmi   35   MEHRAULI   115007   Naresh Yadav   Party   62417   54.27%   Kusum Khatri   Janata Party   44256   38.48%   18161   15.79%   593   0.52%   Abmatus   Sharatiya   Janata Party   36655   52.58%   Kapil Mishra   Janata Party   441532   41.46%   11133   11.11%   841   0.84%   Martin   Janata Party   46550   41.34%   14072   12.50%   569   0.51%   Martin   Janata Party   46550   41.34%   14072   12.50%   569   0.51%   Martin   Janata Party   Janata Party   Janata Party   46550   41.34%   14072   12.50%   569   0.51%   Martin   Janata Party   Janata Party			Votes in The			Polled for	share for			Polled for	Polled for	of	Margin of	Polled for	Polled for
Amage	S.No.	Constituency	Constituency	Winner		Winner	Winner	Runners Up	,	Runners up	Runners up	Victory	Victory	NOTA	NOTA %
Ash   Ash			00101-				50.000/		,					4.000	0.010/
35   MEHRAULI   115007   Naresh Yadav   Party   62417   54.27%   Kusum Khatri   Janata Party   44256   38.48%   18161   15.79%   593   0.52%	34	MATIALA	261315	Gulab Singh		139010	53.20%	Rajesh Gahlot		110935	42.45%	28075	10.74%	1602	0.61%
Am Admi							- 4 0-04		•		20.400/		45 500/		2 - 22/
36   MODEL TOWN   100163   Tripathi   Party   52665   52.58%   Kapil Mishra   Janata Party   41532   41.46%   11133   11.11%   841   0.84%	35	MEHRAULI	115007			62417	54.27%	Kusum Khatri		44256	38.48%	18161	15.79%	593	0.52%
37   MOTI NAGAR   112616   Shiv Charan   Goel   Party   60622   53.83%   Sachdeva   Bharatiya   46550   41.34%   14072   12.50%   569   0.51%									-						
37   MOTI NAGAR   112616   Goel   Party   60622   53.83%   Sachdeva   Janata Party   46550   41.34%   14072   12.50%   569   0.51%	36	MODEL TOWN	100163		,	52665	52.58%	<u> </u>	,	41532	41.46%	11133	11.11%	841	0.84%
Am Admi															
Second Party   Seco	37	MOTI NAGAR	112616			60622	53.83%	Sachdeva		46550	41.34%	14072	12.50%	569	0.51%
Age									•						
MUSTAFABAD   185792   Haji Yunus   Party   98850   53.20%   Pradhan   Janata Party   78146   42.06%   20704   11.14%   462   0.25%	38	MUNDKA	167905	Lakra	,	90293	53.78%		Janata Party	71135	42.37%	19158	11.41%	903	0.54%
A									•						
Aunor   Auno	39	MUSTAFABAD	185792	Haji Yunus	Party	98850	53.20%	Pradhan	Janata Party	78146	42.06%	20704	11.14%	462	0.25%
Raghuvinder   Aam Aadmi   Party   74444   49.21%   Suman Lata   Janata Party   62820   41.53%   11624   7.68%   862   0.57%					Aam Aadmi			Ajeet Singh	Bharatiya						
NANGLOI JAT   151272   Shokeen   Party   74444   49.21%   Suman Lata   Janata Party   62820   41.53%   11624   7.68%   862   0.57%	40	NAJAFGARH	163480	Kailash Gahlot		81507	49.86%	Kharkhari	Janata Party	75276	46.05%	6231	3.81%	736	0.45%
Aam Aadmi				Raghuvinder	Aam Aadmi				Bharatiya						
Aam Aadmi	41	NANGLOI JAT	151272	Shokeen	Party	74444	49.21%	Suman Lata	Janata Party	62820	41.53%	11624	7.68%	862	0.57%
Aam Aadmi					Aam Aadmi			Neel Daman	Bharatiya						
As   NEW DELHI   76530	42	NARELA	165694	Sharad Kumar	Party	86262	52.06%	Khatri	Janata Party	68833	41.54%	17429	10.52%	753	0.45%
Amanatullah   Aam Aadmi   Party   130367   66.03%   Braham Singh   Janata Party   58540   29.65%   71827   36.38%   637   0.32%					Aam Aadmi			Sunil Kumar	Bharatiya						
44         OKHLA         197431         Khan         Party         130367         66.03%         Braham Singh         Janata Party         58540         29.65%         71827         36.38%         637         0.32%           45         PALAM         156851         Bhavna Gaur         Party         92775         59.15%         Vijay Pandit         Janata Party         60010         38.26%         32765         20.89%         848         0.54%           PATEL         Raaj Kumar         Aam Aadmi         Bharatiya         Bharatiya         35.20%         30935         25.61%         767         0.63%           Aam Aadmi         Rawinder         Bharatiya         Bharatiya         35.20%         30935         25.61%         767         0.63%           47         PATPARGANJ         142246         Manish Sisodia         Party         70163         49.33%         Singh Negi         Janata Party         66956         47.07%         3207         2.25%         529         0.37%           47         PATPARGANJ         142246         Manish Sisodia         Party         70163         49.33%         Singh Negi         Janata Party         66956         47.07%         3207         2.25%         529         0.37% <td>43</td> <td>NEW DELHI</td> <td>76530</td> <td>Arvind Kejriwal</td> <td>Party</td> <td>46758</td> <td>61.10%</td> <td>Yadav</td> <td>Janata Party</td> <td>25061</td> <td>32.75%</td> <td>21697</td> <td>28.35%</td> <td>395</td> <td>0.52%</td>	43	NEW DELHI	76530	Arvind Kejriwal	Party	46758	61.10%	Yadav	Janata Party	25061	32.75%	21697	28.35%	395	0.52%
Aam Aadmi				Amanatullah	Aam Aadmi				Bharatiya						
45         PALAM         156851         Bhavna Gaur         Party         92775         59.15%         Vijay Pandit         Janata Party         60010         38.26%         32765         20.89%         848         0.54%           PATEL         Raaj Kumar         Aam Aadmi         Bharatiya         Bharatiya         35.20%         30935         25.61%         767         0.63%           Aam Aadmi         Aam Aadmi         Ravinder         Bharatiya         35.20%         30935         25.61%         767         0.63%           47         PATPARGANJ         142246         Manish Sisodia         Party         70163         49.33%         Singh Negi         Janata Party         66956         47.07%         3207         2.25%         529         0.37%           Aam Aadmi         Aam Aadmi         Anil Kumar         Bharatiya         Bharatiya         47.07%         3207         2.25%         529         0.37%	44	OKHLA	197431	Khan	Party	130367	66.03%	Braham Singh	Janata Party	58540	29.65%	71827	36.38%	637	0.32%
PATEL					Aam Aadmi				Bharatiya						
PATEL         Raaj Kumar         Aam Aadmi         Bharatiya         Bharatiya         35.20%         30935         25.61%         767         0.63%           46         NAGAR(SC)         120814         Anand         Party         73463         60.81%         Pravesh Ratn         Janata Party         42528         35.20%         30935         25.61%         767         0.63%           47         PATPARGANJ         142246         Manish Sisodia         Party         70163         49.33%         Singh Negi         Janata Party         66956         47.07%         3207         2.25%         529         0.37%           Amil Kumar         Bharatiya         Bharatiya         Bharatiya         47.07%         3207         2.25%         529         0.37%	45	PALAM	156851	Bhavna Gaur	Party	92775	59.15%	Vijay Pandit	Janata Party	60010	38.26%	32765	20.89%	848	0.54%
Aam Aadmi Ravinder Bharatiya 47 PATPARGANJ 142246 Manish Sisodia Party 70163 49.33% Singh Negi Janata Party 66956 47.07% 3207 2.25% 529 0.37% Aam Aadmi Aam Aadmi Bharatiya		PATEL		Raaj Kumar	Aam Aadmi				Bharatiya						
47         PATPARGANJ         142246         Manish Sisodia         Party         70163         49.33%         Singh Negi         Janata Party         66956         47.07%         3207         2.25%         529         0.37%           Anil Kumar         Bharatiya	46	NAGAR(SC)	120814	Anand	Party	73463	60.81%	Pravesh Ratn	Janata Party	42528	35.20%	30935	25.61%	767	0.63%
Aam Aadmi Anil Kumar Bharatiya					Aam Aadmi			Ravinder	Bharatiya						
	47	PATPARGANJ	142246	Manish Sisodia	Party	70163	49.33%	Singh Negi	Janata Party	66956	47.07%	3207	2.25%	529	0.37%
48 R K PURAM 90004 Pramila Tokas Party 47208 52.45% Sharma Janata Party 36839 40.93% 10369 11.52% 527 0.59%									Bharatiya						
	48	R K PURAM	90004	Pramila Tokas		47208	52.45%		•	36839	40.93%	10369	11.52%	527	0.59%
RAJINDER Aam Aadmi Sardar R P Bharatiya															
49 NAGAR 103643 Raghav Chadha Party 59135 57.06% Singh Janata Party 39077 37.70% 20058 19.35% 467 0.45%	49	NAGAR	103643	Raghav Chadha		59135	57.06%	Singh	•	39077	37.70%	20058	19.35%	467	0.45%
RAJOURI A Dhanwati Aam Aadmi Ramesh Bharatiya		RAJOURI							,			-			
50 GARDEN 111688 Chandela A Party 62212 55.70% Khanna Janata Party 39240 35.13% 22972 20.57% 694 0.62%	50		111688			62212	55.70%		-	39240	35.13%	22972	20.57%	694	0.62%



											A	ssociation for Dem	ocratic Reforms	
		Total Valid Votes in The		_	Votes Polled for	% of Vote share for			Votes Polled for	% of Votes Polled for	Margin of	% Margin of	Votes Polled for	Votes Polled for
S.No.	Constituency	Constituency	Winner	Party	Winner	Winner	Runners Up	Party	Runners up	Runners up	Victory	Victory	NOTA	NOTA %
			Mohinder	Aam Aadmi			Manish	Bharatiya						
51	RITHALA	167079	Goyal	Party	87940	52.63%	Chaudhary	Janata Party	74067	44.33%	13873	8.30%	824	0.49%
				Bharatiya			Rajesh Nama	Aam Aadmi						
52	ROHINI	115840	Vijender Kumar	Janata Party	62174	53.67%	Bansiwala	Party	49526	42.75%	12648	10.92%	782	0.68%
	ROHTAS		Jitender	Bharatiya				Aam Aadmi						
53	NAGAR	142227	Mahajan	Janata Party	73873	51.94%	Sarita Singh	Party	60632	42.63%	13241	9.31%	513	0.36%
				Aam Aadmi			Jai Parkash	Bharatiya						
54	SADAR BAZAR	123478	Som Dutt	Party	68790	55.71%	(J.P)	Janata Party	43146	34.94%	25644	20.77%	408	0.33%
	SANGAM		Dinesh	Aam Aadmi			Shiv Charan	Janata Dal						
55	VIHAR	116666	Mohaniya	Party	75345	64.58%	Lal Gupta	(United)	32823	28.13%	42522	36.45%	872	0.75%
				Aam Aadmi			Kaushal	Bharatiya						
56	SEELAMPUR	129704	Abdul Rehman	Party	72694	56.05%	Kumar Mishra	Janata Party	35774	27.58%	36920	28.46%	311	0.24%
	SEEMA		Rajendra Pal	Aam Aadmi				Lok Jan						
57	PURI(SC)	134291	Gautam	Party	88392	65.82%	Sant Lal	Shakti Party	32284	24.04%	56108	41.78%	1002	0.75%
			Ram Niwas	Aam Aadmi				Bharatiya						
58	SHAHDARA	125383	Goel	Party	62103	49.53%	Sanjay Goyal	Janata Party	56809	45.31%	5294	4.22%	411	0.33%
				Aam Aadmi				Bharatiya						
59	SHAKUR BASTI	99165	Satyendar Jain	Party	51165	51.60%	Dr. S. C. Vats	Janata Party	43573	43.94%	7592	7.66%	641	0.65%
	SHALIMAR		Bandana	Aam Aadmi				Bharatiya						
60	BAGH	116803	Kumari	Party	57707	49.41%	Rekha Gupta	Janata Party	54267	46.46%	3440	2.95%	735	0.63%
	SULTANPUR		Mukesh Kumar	Aam Aadmi			Ram Chander	Bharatiya						
61	MAJRA(SC)	112125	Ahlawat	Party	74573	66.51%	Chawriya	Janata Party	26521	23.65%	48052	42.86%	460	0.41%
				Aam Aadmi				Bharatiya						
62	TILAK NAGAR	100385	Jarnail Singh	Party	62436	62.20%	Rajiv Babbar	Janata Party	34407	34.28%	28029	27.92%	522	0.52%
				Aam Aadmi			Surinder Pal	Bharatiya						
63	TIMARPUR	124011	Dilip Pandey	Party	71432	57.60%	Singh (Bittoo)	Janata Party	47288	38.13%	24144	19.47%	508	0.41%
				Aam Aadmi			Tilak Ram	Bharatiya						
64	TRI NAGAR	111697	Preeti Tomar	Party	58504	52.38%	Gupta	Janata Party	47794	42.79%	10710	9.59%	516	0.46%
				Aam Aadmi				Bharatiya						
65	TRILOKPURI(SC)	133591	Rohit Kumar	Party	69947	52.36%	Kiran	Janata Party	57461	43.01%	12486	9.35%	590	0.44%
				Aam Aadmi			Vikram	Bharatiya						
66	TUGHLAKABAD	108072	Sahiram	Party	58905	54.51%	Bidhuri	Janata Party	45147	41.77%	13758	12.73%	384	0.36%
				Aam Aadmi			Krishan	Bharatiya						
67	UTTAM NAGAR	182547	Naresh Balyan	Party	99622	54.57%	Gahlot	Janata Party	79863	43.75%	19759	10.82%	838	0.46%



														<u> </u>
											A	ssociation for Dem	ocratic Reforms	
												%	Votes	Votes
		Total Valid			Votes	% of Vote			Votes	% of Votes	Margin	Margin	Polled	Polled
		Votes in The			Polled for	share for			Polled for	Polled for	of	of	for	for
S.No.	Constituency	Constituency	Winner	Party	Winner	Winner	Runners Up	Party	Runners up	Runners up	Victory	Victory	NOTA	NOTA %
			Mahinder	Aam Aadmi				Bharatiya						
68	VIKASPURI	239316	Yadav	Party	133898	55.95%	Sanjay Singh	Janata Party	91840	38.38%	42058	17.57%	1034	0.43%
	VISHWAS		Om Prakash	Bharatiya				Aam Aadmi						
69	NAGAR	125233	Sharma	Janata Party	65830	52.57%	Deepak Singla	Party	49373	39.42%	16457	13.14%	854	0.68%
				Aam Aadmi			Dr. Mahender	Bharatiya						
70	WAZIRPUR	108911	Rajesh Gupta	Party	57331	52.64%	Nagpal	Janata Party	45641	41.91%	11690	10.73%	477	0.44%

Table: Vote Share and Margin of Victory of MLAs in Delhi Assembly Elections







### To Get Information About Candidates/Parties/MPs/MLAs/ Corporators/PILs in courts



Give us missed call on: 08010445555
Toll Free Helpline No: 1800-110-440
Journalist Helpline no: 8010394248
Subscribe to ADR on WhatsApp
for updates: 7840067840

Visit: www.myneta.info Email: adr@adrindia.org

Send SMS: Myneta <pincode or constituency> to 56070 or 9212356070

To contact ADR State Partners, visit: https://adrindia.org/about-adr/state-coordinators

#### **Social Media** /adrindia.org @adrspeaks /myneta.info /adrspeaks /adrspeaks in https://in.linkedin.com/company/association-of-democratic-reforms-adr-**Our Websites** www.adrindia.org www.myneta.info Provides detailed analytical Provides full information of criminal reports of Lok Sabha, State cases, asset, liability and education Assemblies, local body elections details declared by candidates in the & financial reports of political self sworn affidavits parties & ongoing PILs in courts

# **Android Apps**

Myneta: The criminal, financial, educational & other background information self declared by candidates in their affidavits during elections is now available on your mobile phones.

Election Watch Reporter. This app provides a tool to the citizens to capture violations of election related laws & the code of conduct.

Both the applications are available on Google Play Store.





# **Contact Details**

### Delhi Election Watch/National Election Watch/Association for Democratic Reforms

Media	and	Journali	ist Hel	pline
-------	-----	----------	---------	-------

+91 80103 94248 Email: adr@adrindia.org

#### Maj.Gen. Anil Verma (Retd) Head

National Election Watch,
Association for Democratic Reforms
011 4165 4200,
+91 88264 79910
adr@adrIndia.org,
anilverma@adrindia.org

Prof Jagdeep Chhokar
IIM Ahmedabad (Retd.)
Founder Member,
National Election Watch, Association for

Democratic Reforms +91 99996 20944 jchhokar@gmail.com Prof Trilochan Sastry
IIM Bangalore
Founder Member,
National Election Watch,
Association for Democratic Reforms
+91 94483 53285

tsastry@gmail.com

# **DISCLAIMER**

All information in this report has been taken from the website of Election Commission of India (https://affidavit.eci.gov.in/). ADR does not add or subtract any information, unless the EC changes the data. In particular, no unverified information from any other source is used. While all efforts have been made to ensure that, the information is in keeping with what is available in the ECI website, in case of discrepancy between information in this report and that given in the ECI website, the information available ECI website should be treated as correct. Association for Democratic Reforms, Delhi Election Watch and their volunteers are not responsible or liable for any damage arising directly or indirectly from the publication of this report.